America's #1

The Regal Shown in Brisa® Night Navy



All Golden lift chairs are Class II Medical Devices.



Rich Golden pictured with his children, third generation Golden Team Members! Pictured left to right: Rich Jr., Alyssa, Rich & Mike.

A MESSAGE FROM RICH GOLDEN, CEO

Since 1985, we have produced power lift and reclining chairs that push the boundaries of expectation. My father, Robert Golden, Sr. and his friend, Fred Kiwak, had a shared vision to build the most advanced, comprehensive, and comfortable chairs ever created to serve the medical market with a mission to "Build It Right The First Time," a commitment that still holds true today.

Learn about our patented positioning options and seating technology to understand why you will have the best comfort experience of your life! MaxiComfort® Positioning created the original Zero Gravity lift recliner. Our Twilight Tilt Technology was the first to offer the ability to elevate your legs above the heart while evenly distributing bodyweight between the seat and back.

Golden is the only lift chair manufacturer to offer a Straight Lift option designed to allow for other safe transfer options with the aid of a caregiver by lifting straight up instead of tilting forward when getting in and out of the chair. Plus, our SmartTek® Diagnostic System, standard on all Golden recliners, uses LED lights to help diagnose the electrical health of the chair.

We are proud to manufacture America's favorite power lift recliners - for your family, and ours.



Scan to learn more about Golden

GOLDEN

Golden Quality

GOLDEN'S POWER LIFT RECLINERS ARE AMERICA'S #1 BRAND!

STRONGEST IN THE INDUSTRY

- Northern maple or a blend of furniture grade hardwood frame on all stress points
- Double doweled at stress points
- Reinforced mitre blocks
- Stapled and glued

2 SUPER SUPPORTIVE

Hand-blown, overstuffed, conjugated microfiber dacron fill

3 POCKETED COIL SEATING (Standard on most models.)

 LONG LASTING SEAT SPRINGS
5 standard,
8-gauge springs

5 STRONG & LONG LASTING

9-gauge steel scissor mechanism

STABILITY & SUPPORT Adjustable anti-skid feet, rear landing legs* (*Available on select models.)



OUR VISION...

To build the most innovative and comfortable products that put you and your family's lives in motion.

All Golden lift chairs are Class II Medical Devices.

Golden Innovation

Golden holds multiple **PATENTS** on our technology, allowing us to offer an **EXCLUSIVE** comfort experience.



THE ORIGINAL Lift Chair with PATENTED MaxiComfort[®] Positioning



The ORIGINAL Lift Chair with PATENTED Twilight Tilt Technology



The ONLY Lift Chair with PATENTED SmartTek® Diagnostic System



The ONLY Lift Chair with Straight Lift Option for Safe Transfer (Available on all models except 5-Zone chairs with Twilight Technology.)



Golden Comfort

Golden's patented "Comfort Zones" have revolutionized how consumers think about comfort positioning. These are exclusive, adjustable and supportive zones to offer a stress-free recline experience. Take a test drive and feel how you'll increase your body's wellness and optimize the feeling of comfort.



Zone 1 helps provide ergonomic relief to the muscles and joints in your lower body with the four-way motion of the seat and adjustable footrest.



Zone 2 allows stress and strain to be released from your upper body by adjusting the backrest to suit your needs. This combined with Zone 1 creates our PATENTED MaxiComfort[®] Positioning.



Zone 3 helps relieve strain or tension with an adjustable headrest that supports the natural positioning of your neck, shoulders and spine.



Zone 4 offers adjustable lumbar support to help take pressure off your spine while giving your lower back muscles a chance to rest and rejuvenate.



Zone 5 helps to encourage circulation, release muscle tension and alleviate joint pain with the first-of-its-kind, PATENTED Twilight Tilt Technology. This feeling of weightlessness moves you into a zone of comfort that you never felt before!

by GOLDEN





The Cloud[™] Shown in Brisa[®] Coffee Bean* with NEW HeatWave[™] Technology



Brent S. | Google Review

"The Brisa upholstery is important. I was immobile and had to sleep in my chair while recuperating from an injury. This chair has had me in it every day and night and it looks great, functions perfectly, and is easily the most comfortable piece of furniture in the house."



Golden Offers The Highest Quality Recliner Fabrics

As the world's most outstanding breathable performance fabrics, Brisa[®] and Brisa[®] Distressed deliver unmatched comfort and durability. With a supple hand, softly textured aesthetic, and inherent ventilation system to promote air circulation, Brisa and Brisa Distressed are simply designed to do more.

Elements of Brisa


A perfectly curated palette to bring the beauty of the outdoors in.

Earth – Rich, organic shades celebrate our love for natural materials and ground us.

LIFETIME



Water – Timeless shades that represent the depths found in the open seas.



Wind – From a warm, calming breeze, to a crisp gentle air, wind symbolizes renewal and healing.



NOTE: Please view all Golden Fabrics in person for accuracy.

*Upcharge applies on Brisa® fabric.



Our Luxurious Brisa[®] Fabric is Crafted with Takumi[™] Technology

Taking its meaning from the Japanese word 'artisan', this innovative process engineers mastered performance directly into each layer - combining them into one unified system that assures enduring bond strength and longevity.

Surface Layer

Adds extreme durability with ease of care and low maintenance. Protects from stains. Liquid and moisture repellent.

Topskin Layer

Unique polycarbonate resins, engineered for maximum hydrolysis resistance. Quality pigments for lasting color vibrancy.

Microfoam Layer

Polycarbonate foam structure for added comfort. High moisture transfer provides ultimate thermal comfort for body climate regulation.

Substrate

Reinforced rayon fibers, or blends, provide dimensional stability. Superior foundation delivers high performance and upholstering ease.



Scan to learn more about Brisa® Power Headrest





Patented Tilt Raises Ankles Up! The Cloud[™] Shown in Brisa[®] Bridle*



"I have terrible edema in my lower legs and feet. This chair has Twilight Tilt positions that are comfortable but allow you to get your feet above your heart. Marked improvement in my feet and ankle swelling each time I utilize this feature."

The Cloud[™]

All Golden lift chairs are Class II Medical Devices.

> NEW PATTERN with Upgraded

Stain Defense

ONE CHAIR STYLE, TWO SIZES, UP TO FIVE ADJUSTABLE COMFORT ZONES

The Cloud™ offers our unique, ergonomic Cloud seating system for long-term comfort and support. It features our custom bucket seat, plush backrest, and solid molded high-density arm pillows for the ultimate in relaxation and rejuvenation. Positioning options are endless with our 5-zone positioning system which includes our patented 5-Zone Twilight Tilt Technology with adjustable headrest and lumbar support.



Memory button.

Small/Medium

on the PR510

Medium/Large

Power Headrest

Power Lumbar



Patented Tilt Raises Ankles Up! The EZ Sleeper[™] Shown in Brisa® Shiitake*



Ruth S. | Google Review

"I sleep much better than I did on my "regular" recliner. With the Twilight Tilt position, I have less swelling in my ankles since I elevate my feet above my heart at least twice a day. Thank you for such a fine product. "

The EZ Sleeper[™]

TWO CHAIR STYLES, TWO SIZES, UP TO FIVE ADJUSTABLE COMFORT ZONES

The EZ Sleeper features a modern look with a tailored back and stylish track arm design, while the plush chaise pad and pocketed coil spring seat provide hours of unmatched comfort. Positioning options are endless with our 5-zone positioning system which includes our patented 5-Zone Twilight Tilt Technology with adjustable headrest and lumbar support.



PR735 EZ Sleeper PR761 EZ Sleeper with Twilight

& PR735

PR763 EZ Sleeper Slim

hand control with Memory button.

and our unique Comfort Zones.



*Upcharge applies on Brisa® fabric.

All Golden lift chairs are Class II Medical Devices

NEW PATTERN

with Upgraded

Stain Defense



1



OMFOP 4 NES

Keith F. | Google Review

"I received my chair as a gift and I have loved it ever since. So durable and very comfortable. I look forward each day to using it."

The Titan

ONE CHAIR STYLE, ONE SIZE, UP TO FIVE ADJUSTABLE COMFORT ZONES

The Titan is a stylish, modern design that provides exceptional comfort and convenient features. The streamlined arms are home to a built-in cup holder, wireless smartphone charger, and a removable table. Positioning options are endless with our 5-zone positioning system which includes our patented 5-Zone Twilight Tilt Technology with adjustable headrest and lumbar support.



* These models were designed and engineered in Old Forge, PA, and assembled in China using Golden components.

All Golden lift chairs are Class II Medical Devices.

PR448 & PR449

Medium

hand control with

Memory button.

on the PR448

The Regal Shown in Brisa® Night Navy* -10

at a se

ATTE:

1 11 11



10-1 H

-

1

1000

Real Property

 1

14

III.

TTO TO THE

INAA'A

-

The Regal

All Golden lift chairs are Class II Medical Devices.

NEW PATTERN

with Upgraded Stain Defense

ONE CHAIR STYLE, ONE SIZE, FOUR ADJUSTABLE COMFORT ZONES

The Regal features a stylish top load, open-arm design with a plush seamed back, and posture-encouraging bucket seat to conform to your body allowing you to unwind from your busy day. Positioning options are endless with our 4-Zone Comfort Zone[™] positioning system, which offers four adjustable positioning zones: footrest, backrest, headrest, and lumbar. The Regal comes standard with our HeatWave[™] Technology providing Far-infrared therapeutic warmth starting at your shoulders and continuing down to your feet.





The Rhea

ONE CHAIR STYLE, **TWO SIZES**, FOUR ADJUSTABLE COMFORT ZONES

Take a vacation from your busy day in The Rhea. It offers an overstuffed seam back, plush chaise pad and an open arm design that holds numerous standard features that include two cup holders, two storage compartments, and a USB port. Positioning options are endless with our 4-Zone Comfort Zone[™] positioning system, which offers four adjustable positioning zones: footrest, backrest, headrest, and lumbar. For extra wellness and comfort, the Rhea comes standard with our HeatWave™ Technology providing Far-infrared therapeutic warmth starting at your shoulders and continuing down to your feet.







PR442-MED* & LAR* 4-Zone with MaxiComfort® Positioning



Standard with HeatWave[™] Technology.

Rhea Shown in Acorn













* These models were designed and engineered in Old Forge, PA, and assembled in China using Golden components.

All Golden lift chairs are Class II Medical Devices.

> PR442 **Standard Fabrics:** No crossover fabrics available.





Medium

Large

The Day Dreamer

ONE CHAIR STYLE, ONE SIZE, FOUR ADJUSTABLE COMFORT ZONES

The Day Dreamer is a medium-sized power lift recliner offering our exclusive PowerPillow[™] articulating headrest and power lumbar support that comes standard with The Cloud[™] seating system and features our custom bucket seat design. Adjust your head and neck position at the touch of a button.

All Golden lift chairs are Class II Medical Devices.



Hazelnut (THA)



*Upcharge applies on Brisa® fabric.










The Dione


ONE CHAIR STYLE, TWO SIZES, FOUR COMFORT ZONE OPTIONS

The Dione luxury power lift recliner offers a stylish, overstuffed seamed back design, plush chaise pad, and numerous standard features to provide hours of unmatched comfort. Enjoy endless positioning options with our 4-Zone Comfort Zone positioning system, which includes our patented MaxiComfort® Positioning, adjustable headrest and adjustable lumbar all operated by our programmable AutoDrive[™] hand control.



PR446 **Standard Fabrics:**

No crossover fabrics available.









Large





* These models were designed and engineered in Old Forge, PA, and assembled in China using Golden components.



America's Favorite Lift Chair for Over 20 Years!

Comforter Shown in Anchor



Pat M. | Google Review

"The PR535 is an upgraded and better version of the 15-year-old chair we purchased for my mother. It is comfortable, quiet, and very well constructed. We love our new Golden chair. "



The Comforter ONE CHAIR STYLE, FOUR SIZES, UP TO THREE ADJUSTABLE COMFORT ZONES

SMALL TO TALL, WE BUILD THEM ALL! Our long-standing, small-to-tall sized collection of power lift recliners now features a contemporary design and plush fabric offerings! You'll notice our popular Comforter Series in a whole new light. The PR545 features our patented Twilight Tilt Technology and exclusive Zero Gravity Plus (ZG+) position.

ST RE

GOLDEN

GOLDEN

V

All Golden lift chairs are Class II Medical Devices

PR545, PR535 & PR531 **Standard Fabrics:**



Zone 5

TWILIGHT TILT

Tomo, A









PR531-PSA, PR531-MED, PR531-LAR & PR531-TAL 1-Zone for Convenient Lift & Recline

Zone 2.

UPPER BODY

TWILIGHT (ZG⁺

& MaxiComfort[®] Positioning

LOWER BODY UPPER BODY

LOWER BODY UPPER BODY

3-Zone with Twilight Technology

& Vibrating Massage.

2-Zone with MaxiComfort[®] Positioning

& Vibrating Massage.

PR545-MED, PR545-LAR & PR545-TAL

7 map. 3

Upgrade with Deluxe Therapeutic Heat

PR535-PSA, PR535-MED, PR535-LAR & PR535-TAL

Upgrade with Deluxe Therapeutic Heat

Zone

LOWER BODY



Upgrade with Deluxe Therapeutic Heat & Vibrating Massage.

Scan to learn about our programmable AutoDrive™ hand control with Memory button.





Petite / Small



Medium



SMALL[®]IALL



Comforter

Straight Lift Available





Large



Tall

The Comforter Wide


ONE CHAIR STYLE, FIVE SIZES, UP TO TWO ADJUSTABLE COMFORT ZONES

A Comforter Wide is perfect for those who need more space between the armrests. Constructed using the highest guality components for reliable, steady lifting and reclining, these chairs offer a weight capacity of up to 600 lbs.

All Golden lift chairs are Class II Medical Devices

PR535 & PR531 **Standard Fabrics:**









Scan to learn about our programmable AutoDrive¹ hand control with Memory button. Excludes PR531





PROUDLY MADE BY AMERICAN

Available

Small Wide PR531-S23 375 lb. Capacity Medium Wide PR531-M26 500 lb. Capacity

Tall Wide PR531-T28 500 lb. Capacity

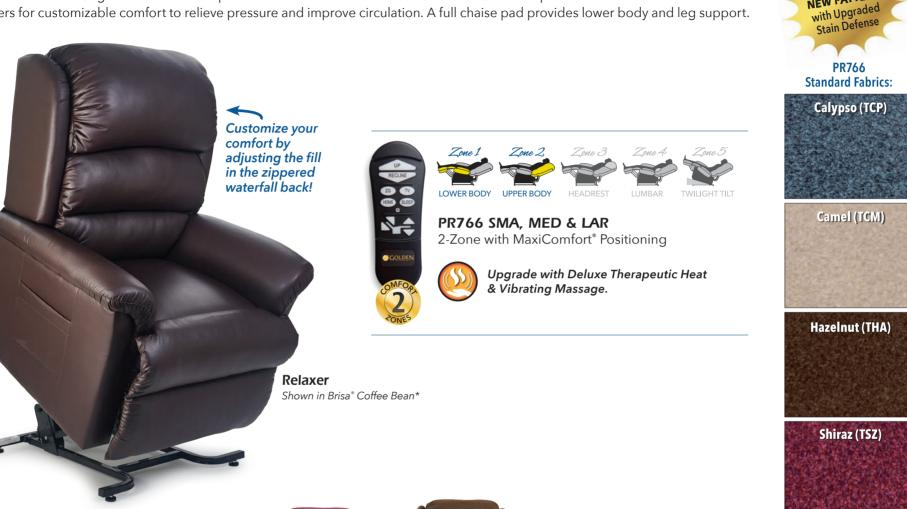


Medium Wide PR535-M26 500 lb. Capacity Medium Wide PR535-M28 600 lb. Capacity

The Relaxer

ONE CHAIR STYLE, THREE SIZES, TWO ADJUSTABLE COMFORT ZONES

The Relaxer is the original MaxiComfort® power lift recliner. This chair features a luxurious three-pillow waterfall back with individual zippers for customizable comfort to relieve pressure and improve circulation. A full chaise pad provides lower body and leg support.



Straight Lift Available





Small





Large

Scan to learn about our programmable AutoDrive™ hand control with Memory button.



*Upcharge applies on Brisa® fabric.

Sterling (TST)

All Golden lift chairs are Class II Medical Devices.

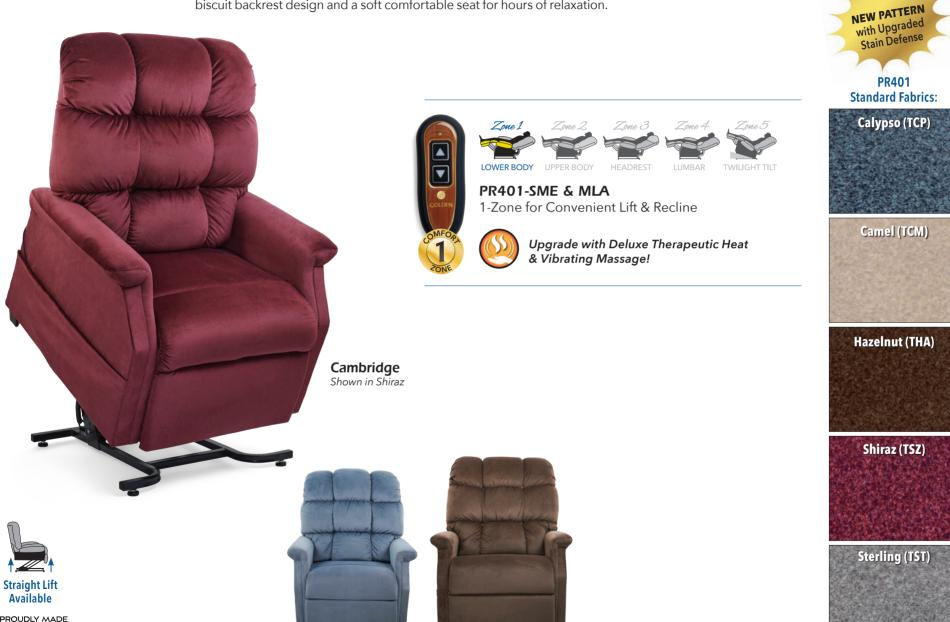
NEW PATTERN

The Cambridge

All Golden lift chairs are Class II Medical Devices.

ONE CHAIR STYLE, TWO SIZES, ONE COMFORT ZONE OPTION

The popular Cambridge power lift recliner features our exclusive hybrid sizing for a better fit. The Cambridge features a supportive biscuit backrest design and a soft comfortable seat for hours of relaxation.







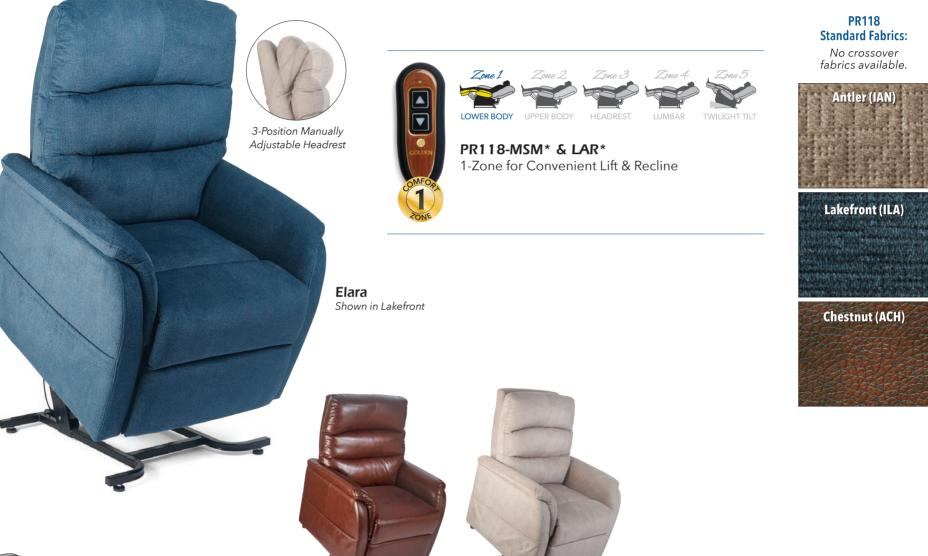
Medium/Large

The Elara

All Golden lift chairs are Class II Medical Devices.

ONE CHAIR STYLE, TWO SIZES, ONE COMFORT ZONE OPTION

The Elara has a back style that provides maximum comfort in a tasteful seam design. It features a manually adjustable three-position headrest, supportive chaise pad, and a USB port on the hand control. Available in luxurious new fabrics to match any décor.





Large

Medium/Small

GOLDEN Power Lift Recliner Specifications														Straight Lift
Comfort Zones	Name	Model	Weight Capacity	Overall Width	Overall Height	Seat to Top of Back	Width Between Arms	Seat Depth	Floor to Top of Seat	of Seat to End of Footrest	Option Available	Option Available	Option Available*	Option Available
5	Cloud w/ Twilight	PR515-SME	375 lbs.	36″	42″	28″	20″	19″	20″	43″	Yes	Yes	No	No
5	Cloud w/ Twilight	PR515-MLA	375 lbs.	38″	47″	31″	20″	20″	21″	43″	Yes	Yes	No	No
5	EZ Sleeper w/ Twilight	PR761-MLA	375 lbs.	34″	46″	30″	22″	21″	21″	43″	Yes	Yes	No	No
5	Titan w/ Twilight	PR449-MED	375 lbs.	38.5″	46″	31″	20.5″	21″	20.5″	43″	No	No	No	No
4	Titan	PR448-MED	375 lbs.	38.5″	46″	31″	20.5″	21″	20.5″	43″	No	No	No	Yes
4	Regal	PR504-MLA	400 lbs.	40″	48″	33″	23″	22.5″	20.5″	42.5″	Yes	Standard	Yes	Yes
4	Rhea	PR442-MED	375 lbs.	37″	45″	29″	22″	21″	20″	43″	No	Standard	No	Yes
4	Rhea	PR442-LAR	375 lbs.	39″	50″	33″	24″	22'	21″	44″	No	Standard	No	Yes
4	Day Dreamer	PR632-MED	375 lbs.	38″	45″	31″	22.5″	20.5″	20″	44″	Yes	No	Yes	Yes
4	Dione	PR446-MED	375 lbs.	34″	43.5″	28″	22″	21″	20.5″	42.5″	No	No	No	Yes
4	Dione	PR446-LAR	375 lbs.	35″	46″	30″	22.5″	21.5″	22″	44″	No	No	No	Yes
3	Comforter w/ Twilight	PR545-MED	375 lbs.	32″	42″	28″	21″	20″	20″	41″	Yes	No	No	Yes
3	Comforter w/ Twilight	PR545-LAR	375 lbs.	34″	43″	30″	23″	21″	21″	43″	Yes	No	No	Yes
3	Comforter w/ Twilight	PR545-TAL	375 lbs.	34″	48″	32″	23″	22″	23″	45″	Yes	No	No	Yes
2	Cloud	PR510-SME	375 lbs.	34"	41"	27″	18″	19″	19″	43″	Yes	Yes	No	Yes
2	Cloud	PR510-MLA	375 lbs.	38"	48″	32"	20"	20"	20"	43"	Yes	Yes	Yes	Yes
2	EZ Sleeper	PR735-MLA	375 lbs.	34″	46″	30″	22″	21″	20″	43″	Yes	No	Yes	Yes
2	EZ Sleeper Slim	PR763-MED	375 lbs.	33″	45″	30″	23″	20.5″	20″	43″	Yes	No	Yes	Yes
2	Relaxer	PR766-SMA	375 lbs.	34″	41.5″	26″	18.5″	19.5	19.5	43″	Yes	No	No	Yes
2	Relaxer	PR766-MED	375 lbs.	36″	44.5″	28.5″	20.5″	20.5″	20″	44″	Yes	No	Yes	Yes
2	Relaxer	PR766-LAR	375 lbs.	38.5″	48″	29.5″	22.5″	22.5″	22″	47″	Yes	No	Yes	Yes
2	Comforter Petite Small	PR535-PSA	375 lbs.	32″	40"	27″	21"	19″	20′	41″	Yes	No	Yes	Yes
2	Comforter Medium	PR535-MED	375 lbs.	32″	42"	28"	21″	20″	20″	41″	Yes	No	Yes	Yes
2	Comforter Large	PR535-LAR	375 lbs.	34″	43″	30″	23″	21″	21″	43″	Yes	No	Yes	Yes
2	Comforter Tall	PR535-TAL	375 lbs.	34″	48″	32"	23″	22″	23'	45″	Yes	No	Yes	Yes
2	Comforter Wide Medium	PR535-M26	500 lbs.	38″	43″	30″	27″	20″	20″	43″	Yes	No	Yes	Yes
2	Comforter Wide Medium	PR535-M28	600 lbs.	40″	44.5″	30″	29″	21.5″	20″	43″	Yes	No	Yes	Yes
1	Comforter Petite Small	PR531-PSA	375 lbs.	32″	40″	27″	21″	19″	20″	41″	Yes	No	Yes	Yes
1	Comforter Medium	PR531-MED	375 lbs.	32"	42"	28"	21"	20"	20″	41"	Yes	No	Yes	Yes
1	Comforter Large	PR531-LAR	375 lbs.	34"	43"	30"	23"	21"	21"	43"	Yes	No	Yes	Yes
1	Comforter Tall	PR531-TAL	375 lbs	34″	48″	32"	23″	22″	23″	45″	Yes	No	Yes	Yes
1	Comforter Wide Small	PR531-S23	375 lbs.	34″	40.5″	27″	23″	20″	19.5″	40″	Yes	No	Yes	Yes
1	Comforter Wide Medium	PR531-M26	500 lbs.	38"	43"	30"	27"	20"	20"	43"	Yes	No	Yes	Yes
1	Comforter Wide Tall	PR531-T28	500 lbs.	40″	47.5″	32″	29″	22″	22″	46″	Yes	No	Yes	Yes
1	Cambridge	PR401-SME	375 lbs.	33″	41.5″	27″	20″	19″	19″	41.5″	Yes	No	Yes	Yes
1	Cambridge	PR401-MLA	375 lbs.	35″	44.5″	31″	22'	22″	22″	44″	Yes	No	Yes	Yes
1	Elara	PR118-MSM	375 lbs.	32″	43″	28″	21″	21″	18.5″	42″	No	No	No	Yes
1	Elara	PR118-LAR	375 lbs.	34″	46″	32"	23″	22″	21″	42″	No	No	No	Yes

Note: Literature is current at time of printing. Golden Technologies reserves the right to make changes to the product or literature at any time.