



YEARS OF



Dear Friends,

25 years may seem like a long time, but it feels like just yesterday when we were unloading containers, hand-writing our shipping labels and waiting for our phone to ring.





Perhaps it feels that way because we have been in the trenches of every day and every part of NOVA.

Perhaps it feels like yesterday because some things have remained exactly the same ... Ron and I are still best work and life friends, the ownership is the same, we have many of the same people. Most importantly, we've been guided by Joy, every day and every step of the way.

We are a company of People who are caring, fun, hard working, exceptional, talented, love food, love each other and CHOOSE joy and NOVA as their life purpose and work family.



A LETTER FROM SUE



We are a company with Partners who are passionate about helping others and transforming lives.



We are the disruptors in a broken industry and CHOOSE joy in their present and future.

We are a world with Customers

who are courageous, determined, uniquely amazing and CHOOSE joy in their life ... regardless of challenges, obstacles and discrimination.





25 years has gifted us the powerful lens of gratitude and experience, and wings of conviction, determination and passion to continue our journey of Joy. **ONWARD!**

- Sue Chen, Founder

Contents

| amazing | |
|-------------------------|------------|
| EDUCATION & MARKETING | . 6 |
| wow | |
| PLANOGRAMS & DISPLAYS | <i>10</i> |
| Style CANES | 18 |
| in domain domaco. | |
| independence walkers | <i>3</i> 8 |
| individuality | |
| MOBILITY ACCESSORIES | 54 |

TABLE OF CONTENTS

| togetherness |
|--------------------------------|
| TRANSPORT CHAIRS & WHEELCHAIRS |
| safety BATHROOM SAFETY 74 |
| comfort cushions 92 |
| SCEP PILLOWS & WEDGES |
| well-being 116 |

CHOOSE

amazing

Our Education and Marketing programs are **the best in the business**.

NOVAlive!, our innovative online education platform, and our **vibrant and thoughtful** marketing materials make all the difference. Explore,

execute ... and see the **amazing** results.




EDUCATION & MARKETING



NOVA takes the lead, having

transformed our overall customer shopping experience with a complete offering of must-haves, friendly retail packaging and creative sales tools ...





NOVA Education has provided a tremendous opportunity for our employees to become **highly valued educators** to better serve our customers' needs.

- Real NOVA Dealer





NOVAlive is our new interactive platform that brings you into the experience from the comfort of your desktop, laptop or any mobile device. This will be your channel for **Retail Education, Product Training, Specials and more!**

"As CEO, Chief Education Officer, my job and passion is to educate you and your team on how to deliver the best experience, outcomes and solutions for your customers, and that's going to happen on NOVAlive."



Sue Chen
Chief Education Officer

Tune in Here!



novajoy.live

NOVAlive! hosts all our great video exclusives - new products, new programs & more!



education.novajoy.live

This One Hour Product Education
Session is effective, educational, and, of course, fun! After watching the videos, but sure to take the Learning Quiz - we will be sending a personalized certificate to all who pass with 70% or higher!

MARKETING MATERIALS

Dealer & Consumer Brochures

Transport Chairs

(Bundle of 10)

Rolling Walkers



Item # M008 QTY ____ (Bundles)



Item # M009 QTY ____ (Bundles)



Item # M010 QTY _______(Bundles)



Item # M035-B
QTY _____
(Bundles)



Item # M030 QTY ____ (Bundles)



Item # M075 QTY _____ (Bundles)

Floor Stickers

(24" x 6.75")

Bathroom Floor Sticker



Item # M076 QTY_

Mobility Floor Sticker



Item # M077 QTY ___

Posters



24" x 36"

QTY _____



Item # M061 24" x 36"

QTY _____



Item # MO62 24" x 36"

QTY _____



Item # M063 24" x 36"

QTY ____

Header Card

(13.5" x 7")

Lose the Tennis Balls



Item # C117 QTY _____

Banners

(36" x 10")

Bathroom Banner



Item # M049

Cushions Banner



Item # M047 QTY _____

Mobility Banner



Item # M048 QTY ____

Life Aids Banner



Item # M050 QTY ____

Bathroom Infographic Banner



Item # M052 QTY _____

Cushions Infographic Banner



Item # M051 QTY _____ Mobility Infographic Banner



Item # M059 QTY

Banners & Stands

(24" x 63")



Zoom Item # M080 QTY _____



Transport Chair Item # M082 QTY ____



Bath Safety Item # M081 QTY _____



CHOOSE



Your store layout and presentation makes all the difference. WOW your customers and increase your sales with our **Planograms and Displays.**









PLANOGRAMS & DISPLAYS



We had an **excellent experience** working with every representative at NOVA. The section has never looked so nice and the products are already **selling so well!**



The only regret is that we didn't do the NOVA Retail reset sooner (years

sooner). 2018 successes, here we come!



- Real NOVA Dealer

PLANOGRAMS

4 Ft. Mobility Item # 1023



8 Ft. Mobility
Item # 1020



Planogram & display contents may be changed/updated

4 Ft. Cushions Item # 1040



8 Ft. Cushions Item # 1049



PLANOGRAMS

4 Ft. Bathroom Item # 1022



8 Ft. Bathroom Item # 1037



4 Ft. Life Aids Item # 1025



DISPLAYS

SugarCane Display

SD1000

- Display is lightweight, portable and easy to assemble
- · The display does the selling for you
- Generate turbo cash sales
- · Comes complete with cardboard display and 10 SugarCanes (1 of each pattern print and 2 black)
- · Dimensions: 46"h x 22.5"w x 18.5"d





S1070BK



S1070LP Leopard Print



S1070PL Blue Waves



S1070MF Maui Flowers



S1070BS Butterfly Symphony



S1070PG Pink Garden



S1070CF Camouflage



S1070WN Walnut Grain

S1070HT Houndstooth

SugarCane Display

With 4 Canes

- Display holds 4 SugarCanes
- Attaches to peg board or slat wall
- Comes with color swatches for easy reorder
- Dimensions: 15"d x 39"h x 6"w



Front



Side



SC-4000



S1070BK Black



S1070BS Butterfly Symphony



S1070MF Maui Flowers



S1070PG Pink Garden

SC-4001



S1070BK Black



S1070PL Blue Waves



S1070CF Camouflage



S1070HT Houndstooth





S1070BK Black



S1070MG Mahogany Swirl



S1070LP Leopard Print



S1070WN Walnut Grain





Everyday Products Display

Item # 4300EDP







Side 2





Make canes a style statement for your store and your customers.



CANES



The "Proud Peacock" **design is beautiful!** Besides being high-quality canes to assist with mobility, the design and finish on these canes are **excellent.**



Though I bought these for my mother, I am just as \emph{happy} as she is!



- Real NOVA Fan

Designer Aluminum Offset Canes

FEATURES & SPECIFICATIONS

Lightweight aluminum
Adjustable from 28"- 39"
Soft foam handles
Carrying strap
Fade & chip resistant
7/8" diameter
Weighs 3/4 lb
Approx. user height: 4"11" - 6'4"
300 lb weight capacity
Tip size: 10018



1070BF Blue & Pink Flowers on Black



Green Plaid





1070GP Paisley on Green



1070HT Houndstooth



1070LP Leopard Print



1070MF Maui Flowers



1070MG Mahogany Swirl



1070PB Purple Bliss



1070PC Purple Checkers



1070PG Pink Garden



1070PL Blue Waves



1070RB Red Bliss

Designer Aluminum Offset Canes



^{*} Adjustable from 30" - 39"

Bingo Nights

Designer Aluminum T-Grip Canes

FEATURES & SPECIFICATIONS

Lightweight aluminum
Adjustable from 30"- 39"
Ergonomic plastic handles
Fade & chip resistant
7/8" diameter
Weighs 1 lb
Approx. user height: 4'11" - 6'4"
300 lb weight capacity
Tip size: 10018































Designer Aluminum Folding Canes

FEATURES & SPECIFICATIONS

Lightweight aluminum
Wood Derby handles
Fade & chip resistant
7/8" diameter
Comes in a plastic bag
Weighs 1 lb
Approx. user height: 4"11" - 6"1"
300 lb weight capacity
Tip size: 10018







QT Canes

Folding Canes with Mini Quad Cane Tips

QT Canes feature a Mini Quad Cane Tip, which improves stability and traction on uneven terrain, reduces impact on the user's hand and wrist and allows the cane to stand on its own on smooth and level surfaces. Its compact size makes it ideal for travel.



FEATURES & SPECIFICATIONS

Lightweight aluminum
Adjustable from 29.5" - 36.5"
Ergonomic plastic handles
Fade & chip resistant
7/8" diameter
Weighs 1 lb
Approx. user height: 471" - 67"
300 lb weight capacity

Tip size: 10041BK Mini Quad Tip



Aluminum Canes

30" to 39" Height Adjustment (1090 is 31.5" - 43.5") • Approx. user height: 4'11" - 6'4" (1090 is 4'11" - 6'8") • 300 lb Weight Capacity (1080 Weight Capacity is 500 lb, 1090 Weight Capacity is 275 lb.) All 1060 series canes and C2050BK- come with cane carousel compatible clamshell.



Tip Size: 10018

Tip Size: 10018

Quad Canes

Lightweight design and low center of gravity combine for greater stability and balance. The offset handle rotates for use with either the left or right hand.

FEATURES & SPECIFICATIONS

Aluminum cane, steel base

5610/5620/5630 Series:

Height Adjustment: 30" - 39" Approx. user height: 4'11" - 6'4"

5710/5720 Series:

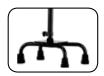
Height Adjustment: 30" - 39" Approx. user height: 4'11" - 6'4"

5611/5612/5621/5622 Series:

Height Adjustment: 28" - 37" Approx. user height: 4'11" - 6'0"



Large Base: 12.25" x 8" Tip Size: 50015 Std. Cane Weight: 2.5 lb HD Cane Weight: 4 lb



Small Base: 8.5" x 6" Tip Size: 50012 Std. Cane Weight: 2 lb HD Cane Weight: 3.5 lb




5610BK (Large Base) Weight Cap: 250 lb

5620BK (Small Base) Weight Cap: 250 lb



5720BK (Small Base) Weight Cap: 500 lb



5610SI (Large Base) Weight Cap: 250 lb



5620SI (Small Base) Weight Cap: 250 lb Weight Cap: 500 lb





5610BR (Large Base) Weight Cap: 250 lb

5620BR (Small Base) Weight Cap: 250 lb

Bronze



5611 (Large Base) Weight Cap: 250 lb

5622 (Small Base) Weight Cap: 250 lb

Paisley on Green With Ergonomic Handle



(Large Base) Weight Cap: 250 lb

5621 (Small Base) Weight Cap: 250 lb

White with Blue Flowers With Ergonomic Handle



5631RS Roses (Small Base)

Weight Cap: 250 lb



5632BF **Butterflies** (Small Base) Weight Cap: 250 lb



5633BW **Purple Waves** (Small Base) Weight Cap: 250 lb



5634LP Leopard (Small Base) Weight Cap: 250 lb

Folding Offset Canes

FEATURES & SPECIFICATIONS

- Lightweight adjustable canes have soft foam handles
- Fold easily to take anywhere
- Approx. user height: 5'1" 6'0"
- Weight capacity: 300 lb
- · Weight: 1 lb
- Handle Height Adjustments: 33"-37"





3060BK Black



3064CH Blue Porcelain

Rubber Handle Folding Canes

The 3040 folding canes have a slip-resistant, soft rubber handle and are available in a variety of colors.

FEATURES & SPECIFICATIONS

Lightweight aluminum Adjustable from 33"-37" 7/8" diameter Weighs 1 lb

Approx. user height: 5'1" - 6'0" Weight Capacity: 300 lb

Tip size: 10018 Colors: Black & Pink

Retail Packaged







Palm Grip Canes

FEATURES & SPECIFICATIONS

The palm handle is much more comfortable than standard cane handles. The anatomical design and large surface area provide added support helping to reduce discomfort and hand fatigue. The palm style handle works especially well for people experiencing carpal tunnel syndrome or arthritis.

- Approx. user height: 4'11" 6'4"
 Weight Capacity: 300 lb.
 Height Adjustment: 29" 38"
- •7/8" diameter shaft •Tip Size: 10018 •Packed 2 per box
- •Comes with cane carousel compatible clamshell.









Rubber Handle Offset Cane

FEATURES & SPECIFICATIONS

- Slip-resistant soft rubber handle with palm support
- Approx. user height: 4'11" 6'4"
- Weight Capacity: 300 lb
- Height Adjustable: 30"- 39"
- Tip size: 10018



1061BK Black Comes with clamshell



1061SI Silver Comes with clamshell

Specialty Canes

The lightweight aluminum construction and sturdy, comfortable seat is ideal for shoppers, strollers, or golfers.

Folding Seat Cane

Approx. User Height: 5'4" - 6'2" Weight Capacity: 175 lb Seat Dimensions: 8" x 8" Seat Height: 22" Handle Height: 34.5" Weight: 1 lb

Weight: 1 lb Tip Size: 30010

Item # 3090



Adjustable Folding Seat Cane

Approx. User Height: 5'4" - 6'4" Weight Capacity: 225 lb Seat Dimensions: 8" x 10" Seat Height: 18" - 22" Handle Height Adj.: 35" - 39"

Weight: 2 lb Tip Size: 30011

Item # 3091



Travel Seat Cane With Sling Seat

Approx. User Height: 5'4" - 6'2" Weight Capacity: 250 lb Seat Dimensions: 12.5" x 6" Seat Height: 21.75"

Weight: 2.5 lb

Item # 3092



Blind Folding Cane

60" length







We love the *SugarCane* because it stands with style and is frankly, the **Best Cane Ever**.



SugarCane - S1070

- Quad Tip Base allows cane to stand on its own
- Lightweight aluminum
- Adjustable from 28.75" 39"
- Approximate user height: 4'11" 6'4"
- Soft foam handles
- · Carrying strap
- Fade & chip resistant
- Weighs 1.15 lb
- 300 lb weight capacity

The SugarCane stands on its own!



S1070BK Black



S1070LP Leopard Print



S1070HT Houndstooth



S1070PL Blue Waves



S1070MF Maui Flowers



S1070MG Mahogany Swirl





S1070BS Butterfly Symphony



S1070PG Pink Garden



S1070CF Camouflage



S1070WN Walnut Grain

Cane Accessories



Quad Tip Cane Stands

- · Allows your cane to stand upright on flat surfaces
- Improves stability and traction on uneven terrain
- Reduces impact on hand and wrist
- Fits canes with 3/4" diameter



Base Dimensions: 4.75" x 4.75"

10040BK Quad Tip Cane Stand



Base Dimensions: 3" x 3"

Pair Mini Quad Tip with folding cane -

ideal for travel!

10041BK Mini Quad Tip Cane Stand

Mobility Flashlight FL-2000

- Flashlight adds extra light for safety in dark places
- Rotates 360 degrees



Cane Strap CANE STRAP

· Fits all canes



Cane Holder CANE HOLDER

· Attaches easily to most canes



Cane Tips & Grips Packaged







10018/10020

50012 50015

| Item # | Description | Color | Fits |
|----------|--|-------|---|
| 10018BK | Cane rubber tip for 3/4" shaft | Black | 1040, 1060, 2066, 3010, 2011-2041, 7760, 7761 |
| 10018BR | Cane rubber tip for 3/4" shaft | Brown | 1040, 1060, 2066, 3010, 2011-2041, 7760, 7761 |
| 10018GR | Cane rubber tip for 3/4" shaft | Grey | 1040, 1060, 2066, 3010, 2011-2041, 7760, 7761 |
| 10020BK | Cane rubber tip for 5/8" shaft | Black | 1055, 2050, 2037-2041 |
| 10020BR | Cane rubber tip for 5/8" shaft | Brown | 1055, 2050, 2037-2041 |
| 10020GR | Cane rubber tip for 5/8" shaft | Grey | 1055, 2050, 2037-2041 |
| 10022BK | Cane rubber tip for 7/8" shaft | Black | Most Canes (1070 offset, T-Grip, Folding etc.) |
| 30010 | Tip for Seat Cane | Black | 3090 Seat Cane |
| 30011 | Tip for Seat Cane | Black | 3091 Seat Cane |
| 50012BK | Quad cane rubber tip for 1/2" shaft | Black | 5620, 5621, 5622, 5720 |
| 50012GR | Quad cane rubber tip for 1/2" shaft | Grey | 5620, 5621, 5622, 5720 |
| 50015BK | Quad cane rubber tip for 5/8" shaft | Black | 5610, 5611, 5612, 5710 |
| 50015GR | Quad cane rubber tip for 5/8" shaft | Grey | 5610, 5611, 5612, 5710 |
| TG100-BK | Tip and grip kit | Black | Most offset canes |
| TG100-GR | Tip and grip kit | Grey | Most offset canes |

The Cane Carousel

Complete Display & Cane Program

NOVA's Cane Carousel is simply the best cane display on the market. The unique and patented "spinner" rack display can be either free standing or in-line on a peg or slat wall, and it just got better and more beautiful. Better ... with an updated selection of best-selling canes and very efficient and effective two-tiered price and inventory tags. Beautiful ... with a redesigned sign that is both eye catching and super chic. The Cane Carousel also includes a consumer/warranty support program. The program is seamless, easy, and profitable. Give us just 16 inches and we will give you the most profitable item in home healthcare!

1001CC

Designer Cane Combo

Display + Preselected Canes

Dimensions:

16"w x 68"h x 16"d

Includes:

- 20 adjustable aluminum designer canes (10 different prints)
- Free-standing or wall-mounted option

Offset Canes



C1060BK-Black nova



1070BS Butterfly Symphony



1070CH Blue Porcelain



1070CF Camouflage



1070MF Maui Flowers



1070PG Pink Garden



1070PL Blue Waves

T-Grip Canes



C2050BK-



2028 Leopard



2034 Walnut Grain

1013CC

Designer Cane Combo

Display + Preselected Canes

Dimensions:

16"w x 68"h x 16"d

Includes:

- 20 adjustable designer aluminum canes (10 different prints)
- 10 adjustable aluminum folding QT Canes (5 different prints)
- Free-standing or wall-mounted option

QT Canes



QT3010BK Black



QT3010BR Bronze



QT3024 Maui Flowers



QT3022 Butterflies



QT3023 Blue Waves





C1060BK-Black



1070CH Blue Porcelain



1070PL Blue Waves



1070BS Butterfly Symphony



1070CF Camouflage



1070MF Maui Flowers



 $\frac{1070PG}{\text{Pink Garden}}$

T-Grip Canes



C2050BK-Black



 $\frac{2028}{\text{Leopard}}$



2034 Walnut Grain



CANE DISPLAYS

1039CC

Designer Cane/Accessory Combo

Display + Preselected Canes

Dimensions:

17"w x 68"h x 17"d

Includes:

- 20 adjustable designer aluminum canes (10 different prints)
- 3 Flashlights
- 2 Quad Tips
- 3 Mini Quad Tips
- 3 Cane Straps
- 3 Cane Tips
- 3 Tip & Grip Replacements



10018BK



10041BK



FL-2000



10040BK



Cane Strap



TG100-BK

T-Grip Canes



C2050BK-Black



 $\frac{2028}{\text{Leopard}}$



2034 Walnut Grain

Offset Canes



C1060BK-Black



1070BS Butterfly Symphony



1070CH Blue Porcelain



1070CF Camouflage



1070MF Maui Flowers



1070PG Pink Garden



1070PL Blue Waves



1008CC

Countertop Cane Display

Display + Preselected Canes

Includes:

 10 adjustable aluminum folding QT Canes (5 different prints)

QT Canes



QT3010BK



QT3024 Maui Flowers



 $\frac{QT3010BR}{\text{Bronze}}$



QT3033 Mahogany Swirl



QT3022 Butterflies



Forearm Crutches

FEATURES & SPECIFICATIONS

Adjustable and lightweight Comfortable handle designs Heavy-duty tips Sold in pairs Tip Size - 20022 Tip Size (7760/7761) - 10018



| | 9 |
|-----------|------|
| 44 | |
| 7740 7741 | 7760 |
| | |
| | 1 |

| Item # | Description | User Height | Weight Cap. |
|--------|---|---------------|----------------|
| 7710P | Adult forearm crutch | 5'3" - 6'0" | 300 lb |
| 7711P | Youth forearm crutch | 4'5" - 5'5" | 300 lb |
| 7740P | Adult forearm crutch w/ anatomical handle | 5'3" - 6'2" | 250 lb |
| 7741P | Youth forearm crutch w/ anatomical handle | 4'5" - 5'5" | 250 lb |
| 7760P | Adult elbow crutch | 4'11" - 5'11" | 250 lb |

Quick Adjust Crutches



FEATURES & SPECIFICATIONS

- Lightweight aluminum crutches with quick adjust handles for easy handgrip adjustments
- Available in four sizes by User Height: Pediatric, Youth, Adult, and Tall Adult
- Latex free
- Weight Capacity: 300 lb.
- Packed 8 per box

| Item # | Description | User Height | Weight Cap. |
|--------|-------------|--------------|-------------|
| 7300 | Tall | 5'10" - 6'6" | 300 lb |
| 7301 | Adult | 5'2" - 5'10" | 300 lb |
| 7302 | Youth | 4'6" - 5'2" | 300 lb |
| 7303 | Pediatric | 4'0" - 4'6" | 300 lb |
| | | | |



Push Button Adjustment Crutches



FEATURES

- Marked, push button for easy height adjustment
- Latex Free

Heavy Duty Crutches



FEATURES

- Made from heavy duty steel
- Large double push buttons allow for height adjustment in 1 inch increments



| Item # | Description | User Height | Weight Cap. |
|--------|-----------------------------------|--------------|-------------|
| 7200 | Push button adjustment, Tall | 5'10" - 6'6" | 300 lb |
| 7201 | Push button adjustment, Adult | 5'2" - 5'11" | 300 lb |
| 7202 | Push button adjustment, Youth | 4'6" - 5'2" | 300 lb |
| 7203 | Push button adjustment, Pediatric | 4'0" - 4'6" | 300 lb |
| 7210 | Heavy Duty, Adult | 5'2" - 5'10" | 500 lb |
| 7211 | Heavy Duty, Tall Adult | 5'10" - 6'6" | 500 lb |
| | | | |

Crutch Accessories

Crutch Cover Set



Item # 7012-R (Fleece)
Item # 7013-R (Black Microfiber)

FEATURES

- Thick fleece or microfiber material provides premium user comfort
- Set includes one pair of under arm covers and one pair of hand grip covers
- Protects against soreness and nerve pressure
- Easy to put on and take off
- Washable







-R



20022



7005GR

independence

Our walkers are the **Ultimate Plus One** and lifestyle changer with the best **quality, style and selection**.



WALKERS

My 89 year old mom is **loving this walker!** She is about 5'1" and the Zoom 18 walker is **the perfect size.** Super well-made ...



Now I call her Speed Racer! She loved the pink color, too!



- Real NOVA Fan

Zoom 18

Item # 4218BL

FEATURES

18" Seat Height

Item # 4218PL

Item # 4218DB

Item # 4218RD

Item # 4218PK

Locking Hand Brakes
Large Padded Seat
Under Seat Pouch
Flip-up Back
Foldable
8" Wheels
Lock N Load

OPTIONS

Travel Bag
Seat Cover
Cup Holder
Flashlight Attachment
Designer Mobility Bags
Cane Holder

Get the perfect fit and features with **The Zoom**. Choose your perfect seat height from **18"**, **20"**, **22"**, and **24"** for your height, from petite to tall. The Zoom has the best features with 8" wheels, large padded seat, and under seat pouch.



Zoom 20

Item # 4220BK

FEATURES

Item # 4220GN



Locking Hand Brakes

Large Padded Seat

Under Seat Pouch

20" Seat Height

Flip-up Back

Foldable

8" Wheels

Lock N Load

Item # 4220DB

Item # 4220PL

Item # 4220RD

Item # 4220PK

Item # 4220BL

OPTIONS

Travel Bag

Seat Cover

Cup Holder

Flashlight Attachment

Designer Mobility Bags

Cane Holder



| Item # | Weight Capacity | Overall Weight | Approx. User Height | Handle Hgt. Adjustment | Width btw Handles | Seat Height | Overall Dimensions | Overall Folded Dimensions |
|--------|--------------------|-------------------|------------------------|---------------------------|----------------------|----------------|-----------------------|--------------------------------|
| 4218 | 300 lb | 15.75 lb | 4'10" - 5'4" | 27.75" - 31.25" | 17.75" | 18" | 24.5"w x 24.75" | 33.5" - 37.5"l x 24.5"w x 12"d |
| 4220 | 300 lb | 16 lb | 5'2" - 5'8" | 29.5"- 33.75" | 17.75" | 20" | 24.5"w x 26.25"d | 35" - 40"l x 24.5"w x 12.25"d |

Zoom 22

Item # 4222BK



FEATURES

Item # 4222GN

Item # 4222BL



22" Seat Height

Locking Hand Brakes

Large Padded Seat

Under Seat Pouch

Flip-up Back

Foldable

8" Wheels

Lock N Load

Item # 4222PL

Item # 4222PK

Item # 4222DB





Travel Bag

Seat Cover

Item # 4222RD Cup

Cup Holder

Flashlight Attachment

Designer Mobility Bags

Cane Holder



Zoom 24

Item # 4224BL

Item # 4224RD



FEATURES

24" Seat Height

Locking Hand Brakes

Large Padded Seat

Under Seat Pouch

Flip-up Back

Foldable

8" Wheels

Lock N Load

OPTIONS

Travel Bag

Seat Cover

Cup Holder

Flashlight Attachment

Designer Mobility Bags

Cane Holder



| Item # | Weight Capacity | Overall Weight | Approx. User Height | Handle Hgt. Adjustment | Width btw Handles | Seat Height | Overall Dimensions | Overall Folded Dimensions |
|--------|--------------------|-------------------|------------------------|---------------------------|----------------------|----------------|-----------------------|-----------------------------------|
| 4222 | 300 lb | 16.25 lb | 5'5" - 6'1" | 31.5"- 35.75" | 17.75" | 22" | 24.5"w x 26.25"d | 36.5" - 41.75"l x 24.5"w x 12.5"d |
| 4224 | 300 lb | 16.25 lb | 5'5" - 6'2" | 33.5"- 37.75" | 17.75" | 24" | 24.5"w x 27.25"d | 39.25" - 44"l x 24.5"w x 13"d |

GetGO Classic

Item # 4202CBK

Item # 4202CGN

FEATURES

Locking Hand Brakes Large Padded Seat

Under Seat Pouch

Flip-up Back

Foldable Item # 4202CBL

6" Wheels

Lock N Load

Item # 4202CDB

OPTIONS

Item # 4202CPL

Travel Bag

Seat Cover

Cup Holder

Item # 4202CRD

Flashlight Attachment Designer Mobility Bags

Item # 4202CPK



Cane Holder

The GetGO Classic is a true classic with great features at a nice value. Equipped with 6" wheels, large padded seat and under seat pouch.



GetGO Petite

Item # 4208CBL

Item # 4208CPL

Item # 4208CRD

FEATURES

Locking Hand Brakes

Padded Seat

Under Seat Pouch

Flip-up Back

Foldable

6" Wheels

Lock N Load

Item # 4208CPK

OPTIONS

Travel Bag

Seat Cover

Cup Holder

Flashlight Attachment

Designer Mobility Bags

Cane Holder

The GetGO Petite, ideal for petite and slight users will get you on the go with great features at a very **nice value**.



| Item # | Weight Capacity | Overall Weight | Approx. User Height | Handle Hgt. Adjustment | Width btw Handles | Seat Height | Overall Dimensions | Overall Folded Dimensions |
|--------|--------------------|-------------------|------------------------|---------------------------|----------------------|----------------|-----------------------|---------------------------------|
| 4202C | 300 lb | 14 lb | 5'4" - 6'1" | 32.25" - 36.5" | 17.75" | 22.25" | 24"w x 23"d | 37.5" - 42.25"l x 24"w x 11.5"d |
| 4208C | 300 lb | 13 lb | 4'10" - 5'4" | 29" - 33.25" | 15.75" | 18.5" | 22"w x 23.5"d | 35.5" - 40"l x 22"w x 12"d |

GetGO Junior 🌼



The GetGO Junior has the same great features as the GetGO Classic with a lower 18.5" seat height.

Item # 4209CBL



FEATURES

Locking Hand Brakes

Item # 4209CPL



Padded Seat **Under Seat Pouch**

Item # 4209CRD



Flip-up Back

Foldable

Item # 4209CPK



6" Wheels

Lock N Load

OPTIONS

Travel Bag

Seat Cover

Cup Holder

Flashlight Attachment

Designer Mobility Bags

Cane Holder



Star 8



Item # 4258BK **FEATURES**

Item # 4258BL

Item # 4258DB



Locking hand brakes

Under Seat Pouch Large Padded Seat

Flip-up Back

Adjustable Seat Height

(19", 20" or 21")

Item # 4258PL



Foldable

8" Wheels

Item # 4258RD



OPTIONS

Travel Bag

Seat Cover

Cup Holder

Flashlight Attachment Designer Mobility Bags

Cane Holder

Adjust your rolling walker to the perfect height with the The Star 8. Choose your seat height to be 19", 20" or 21" which can accommodate users between 5'3" and 6'2".



| Item # | Weight Capacity | Overall Weight | Approx. User Height | Handle Hgt. Adjustment | Width btw Handles | Seat Height | Overall Dimensions | Overall Folded Dimensions |
|--------|--------------------|-------------------|------------------------|---------------------------|----------------------|----------------|-----------------------|-------------------------------------|
| 4209C | 300 lb | 13.75 lb | 4'10" - 5'4" | 28.5" - 32.75" | 17.75" | 18.5" | 24.25"w x 23.25"d | 34.75" - 39.75"l x 24.25"w x 11.5"d |
| 4258 | 300 lb | 16.5 lb | 5'3" - 6'2" | 31.75" - 38" | 18.5" | 19" - 21" | 25"w x 27.5"d | 38.5" - 44"l x 25"w x 12.75"d |

43

Vibe 6S

Item # 4235BK

Item # 4235BL

Item # 4235PL

Item # 4235RD

FEATURES

Steel Frame

Locking Hand Brakes Seat w/ built-in seat pad **Under Seat Pouch**

Flip-up Back

Foldable

6" Wheels

OPTIONS

Travel Bag

Seat Cover

Cup Holder

Flashlight Attachment

Designer Mobility Bags

Cane Holder



Vibe Petite Wide 🔀



Item # 4239BL

Item # 4239RD



Extra wide padded seat

18" seat height

FEATURES

Locking hand brakes

Removable back

Foldable

8" Wheels

OPTIONS

Travel Bag

Cup Holder

Flashlight Attachment

Designer Mobility Bags

Cane Holder



| Item # | Weight Capacity | Overall Weight | Approx. User Height | Handle Hgt. Adjustment | | Seat Height | Overall Dimensions | Overall Folded Dimensions |
|--------|--------------------|-------------------|------------------------|---------------------------|--------|----------------|-----------------------|-----------------------------------|
| 4235 | 300 lb | 16.75 lb | 5'4" - 6'1" | 32.25" - 36.5" | 18" | 22" | 24"w x 26.25"d | 38.25" - 43"l x 23.75"w x 12.75"d |
| 4239 | 400 lb | 18 lb | 4'10" - 5'4" | 29" - 33.25" | 21.75" | 18" | 28"w x 25.25"d | 34.75" - 39.5"l x 24"w x 13"d |

Forté

The **Forté** is about strength, expertise and conviction. We know NOVA is the best and our new Forté is strong, beautiful and for the intentional. It stands when folded, carries your things, comes in two seat heights and makes a bold statement. *Fortissimo!*

Item # 4320BL 4323BL

23BL

Item # 4320RD 4323RD

Item # 4320DB 4323DB



Diamond Sky Blue Available July 2018

FEATURES

Locking hand brakes Removable front pouch Foldable 8" Wheels

Stands alone when folded

OPTIONS

Travel Bag
Cup Holder
Flashlight Attachment
Designer Mobility Bags
Cane Holder







4323 23.5" Seat Height





| Item # | Weight Capacity | Overall Weight | Approx. User Height | Handle Hgt. Adjustment | Width btw Handles | Seat Height | Overall Dimensions | Overall Folded Dimensions |
|--------|--------------------|-------------------|------------------------|---------------------------|----------------------|----------------|-----------------------|------------------------------------|
| 4320 | 300 lb | 15 lb | 5'2" - 5'9" | 30" - 34" | 16.25" | 20.5" | 22.5"w x 24.5"d | 30" - 34"l x 23.75"w x 8.5"d |
| 4323 | 300 lb | 15.75 lb | 5'4" - 6'2" | 31" - 37" | 18.25" | 23.5" | 24.5"w x 26.5"d | 30.75" - 37.25"l x 26.25"w x 8.5"d |

Groove Retail Packaged



Item # 4204BL 4204BL-R



Item # 4204RD 4204RD-R



21.5"

20



- 4204BL-R & 4204RD-R (Retail Packaged)
- 4204BL & 4204RD (Brown Box)

FEATURES

Locking hand brakes Under Seat Pouch Large Padded Seat Flip-up Back Height Adjustable Foldable 8" Wheels

OPTIONS

Travel Bag Seat Cover Cup Holder Flashlight Attachment Designer Mobility Bags Cane Holder

Adjust your rolling walker to the perfect height with the The GetGO Groove. Choose your seat height to be either 20" or 22.5," which can accommodate users between 5'4" and 6'1".

Adjustable handle height

Low: 29.75" - 35.75" High: 32.25" - 38.5"





Journey Packaged



Item # 4205BK



Item # 4205BL 4205BL-R



Item # 4205PL

Item # 4205RD



13"

22'



- 4205BL-R (Retail Packaged) 4205BK, 4205BL, 4205PL &
- 4205RD (Brown Box)

FEATURES

Steel Frame Locking Hand Brakes Large Padded Seat **Under Seat Pouch** Flip-up Back Height Adjustable Foldable 6" Wheels

OPTIONS

Travel Bag Seat Cover Cup Holder Flashlight Attachment Designer Mobility Bags Cane Holder

Life's a trip! Let the Journey take you on the ride of your life. This walker truly celebrates personal mobility with dual height adjustments for a custom fit and color choices that are super cool and sizzling hot.



| Item # | Weight Capacity | Overall Weight | Approx. User Height | Width btw Handles | Seat Height | Overall Dimensions | Overall Folded Dimensions |
|--------|--------------------|-------------------|------------------------|----------------------|-------------|-----------------------|-----------------------------------|
| 4204 | 300 lb | 16.75 lb | 5'4" - 6'1" | 18" | 20" & 22.5" | 23.75"w x 26.5" | 38.75" - 45.75"l x 23.75"w x 13"d |
| 4205 | 275 lb | 17 lb | 4'9" - 6"0" | 18" | 18.5" & 21" | 23.75"w x 24"d | 33.75" - 44"l x 23.75"w x 12.25"d |

Cruiser Classic



Item # 4200CBL

Item # 4200CRD

The Cruiser Classic allows you to cruise along with a weight activated brake system. This walker DOES NOT have locking hand brakes for those unable to use them. Moderate-to-good stability is required to use the weight active brake system which is non-locking.

FEATURES

Weight Activated Drag Brake (non-locking) Padded Seat **Under Seat Pouch** Flip-up Back

Foldable 5" Wheels Lock N Load

OPTIONS

Travel Bag Seat Cover Cup Holder

Flashlight Attachment Designer Mobility Bags

Cane Holder

Cruiser II



front wheels and rear rubber tips to prevent the walker from rolling away. The rolling walker frame and seat provide the stability, safety, and confidence to establish a natural walking pattern.

The Cruiser II is ideal for beginning gait training with 5"

FEATURES

Weight Activated Brakes Travel Bag Padded Seat Seat Cover **Under Seat Pouch** Cup Holder Flip-up Back Tray

Foldable Flashlight Attachment 5" Wheels Designer Mobility Bags Lock N Load Glide Skis (40026GR)

Cane Holder

OPTIONS

Cruiser De-Light



The Cruiser De-Light is a real pleasure! It is the only 4-wheeled rolling walker that folds and has adjustable legs like a standard folding walker with the added benefits of locking hand brakes and a seat.

FEATURES

Locking Hand Brakes Seat w/ built-in Seat Pad Foldable 5" Wheels

OPTIONS

Basket (4010B) Tray

Travel Bag Cup Holder

Flashlight Attachment Designer Mobility Bags

Cane Holder

| Item # | Weight Capacity | Overall Weight | Approx. User Height | Handle Hgt. Adjustment | Width btw Handles | Seat Height | Overall Dimensions | Overall Folded Dimensions |
|--------|--------------------|-------------------|------------------------|---------------------------|----------------------|---------------|-----------------------|-----------------------------------|
| 4200C | 250 lb | 12 lb | 5'3" - 6'0" | 31.5" - 36" | 17.5" | 21.25" | 24.5"w x 22.5" | 37.5" - 42.5"l x 24.5"w x 10.75"d |
| 4201 | 250 lb | 10.5 lb | 5'3" - 6'0" | 32" - 35.25" | 17.5" | 20.5" | 21.5"w x 20.75"d | 36.5" - 41.25"l x 21.5"w x 10.5"d |
| 4010 | 250 lb | 16.25 lb | 5'4" - 6'2" | 34" - 38" | 18" | 19.5" - 23.5" | 27.75"w x 24.25"d | 35" - 39"l x 27.75"w x 8.75"d |

Cruiser Deluxe

Item # 4202BK



FEATURES

Item # 4202BL



Locking Hand Brakes
Seat w/ built-in seat pad
Front Wire Backet

Front Wire Basket

Item # 4202GN



Flip Up Back

Foldable

Item # 4202PL



8" Wheels Lock N Load

Item # 4202RD



OPTIONS

Travel Bag Tray

iray

Basket Cover Bag

Cup Holder

Flashlight Attachment

Designer Mobility Bags

Cane Holder

The Cruiser Deluxe is the **legend** in the NOVA Line. Equipped with the **best of the best**, the Cruiser Deluxe comes with 8" wheels, a deluxe seat with built-in seat pad and a sleek frame.



Cruiser Deluxe Jr.

Item # 4207BL



FEATURES

Item # 4207RD



Locking Hand Brakes Seat w/ built-in seat pad Front Wire Basket

Flip Up Back

Foldable

6" Wheels

Lock N Load

OPTIONS

Travel Bag

Tray

Basket Cover Bag

Cup Holder

Flashlight Attachment

Designer Mobility Bags

Cane Holder

The Cruiser Deluxe Junior has a lower handle adjustment and seat height than the Cruiser Deluxe. The Cruiser Deluxe Junior comes with 6" wheels, a deluxe seat with built-in pad and a sleek frame.



| Item # | Weight Capacity | Overall Weight | Approx. User Height | Handle Hgt. Adjustment | | Seat Height | Overall Dimensions | Overall Folded Dimensions |
|--------|--------------------|-------------------|------------------------|---------------------------|-----|----------------|-----------------------|-------------------------------------|
| 4202 | 300 lb | 18 lb | 5'4" - 6'0" | 32" - 36" | 19" | 21" | 22.75"w x 28.25"d | 39.5" - 44.5"l x 22.75"w x 14"d |
| 4207 | 300 lb | 16.5 lb | 4'11" - 5'5" | 30.5" - 34.75" | 19" | 19.75" | 22.75"w x 26"d | 38.25" - 43.25"l x 22.75"w x 13.5"d |



Item # 4214BL



FEATURES

Item # 4214RD

Locking Hand Brakes Seat w/ built-in seat pad

Front Wire Basket

Flip-up Back

Foldable

8" Wheels

Lock N Load

OPTIONS

Travel Bag

Tray

Basket Cover Bag

Cup Holder

Flashlight Attachment

Designer Mobility Bags

Cane Holder

The Mini Mack is **strong** and **reliable** with a 400 pound weight capacity and a lower seat height for more petite users. Now with more durable, longer lasting wheels and lighter overall weight.







Item # 4215BL

Item # 4215RD



FEATURES

Locking Hand Brakes

Extra Wide Seat w/ built-in seat pad

Front Wire Basket

Flip-up Back

Foldable

8" Wheels

Lock N Load

OPTIONS

Travel Bag

Trav

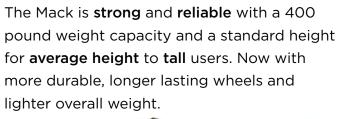
Basket Cover Bag

Cup Holder

Flashlight Attachment

Designer Mobility Bags

Cane Holder





| Item # | Weight Capacity | Overall Weight | Approx. User Height | Handle Hgt. Adjustment | Width btw Handles | Seat Height | Overall Dimensions | Overall Folded Dimensions |
|-----------|--------------------|-------------------|------------------------|---------------------------|----------------------|----------------|-----------------------|-------------------------------------|
| 4214 | 400 lb | 17.75 lb | 4'11" - 5'5" | 29.5" - 33.75" | 20.5" | 19.5" | 24.5"w x 24.5"d | 34.75" - 39.75"l x 24.5"w x 13.75"d |
| 4215 | 400 lb | 18.25 lb | 5'5" - 6'2" | 34.5" - 39" | 20.5" | 23" | 24.5"w x 27.5"d | 40" - 45"l x 24.5"w x 13.75"d |

Mighty Mack [5]



The **strongest of them all** is the Mighty Mack with a 500 pound weight capacity and a standard seat height for average to tall users. Now with more durable, longer lasting wheels.

Item # 4216BI



FEATURES

Item # 4216RD



Extra Wide Seat w/ built-in seat pad

Front Wire Basket

Locking Hand Brakes

Removable Back

Foldable

8" Wheels

OPTIONS

Travel Bag

Tray

Basket Cover Bag

Cup Holder

Flashlight Attachment

Designer Mobility Bags

Cane Holder



Traveler

The Traveler will take you many places with its unique, three wheel maneuverable design.

Item # 4900BK



FEATURES

Locking Hand Brakes

Item # 4900BL



Tray (Dimensions: 9.5"w x 8"d)

Basket

Item # 4900PL



Pouch

Foldable

Item # 4900RD



8" Wheels

OPTIONS

Travel Bag

Cup Holder

Flashlight Attachment





| Item # | Weight Capacity | Overall Weight | Approx. User Height | Handle Hgt. Adjustment | Width btw Handles | Seat Height | Overall Dimensions | Overall Folded Dimensions |
|-----------|--------------------|-------------------|------------------------|---------------------------|----------------------|----------------|-----------------------|-------------------------------|
| 4216 | 500 lb | 24.2 lb | 5'5" - 6'0" | 30.25" - 36" | 23.25" | 21.5" | 27.75"w x 25.75"d | 31" - 37"l x 27.75"w x 18.5"d |
| 4900 | 250 lb | 16 lb | 5'4" - 6'2" | 33" - 37.25" | 12" | - | 24.25"w x 23.75"d | 33" - 37.25"l x 26"w x 11"d |

LOCK N LOAD

The exclusive, patented NOVA Lock N Load device keeps your walker in a folded position for easy loading and unloading!

Locked



Item # H-1002

Unlocked



Fits models: 4218, 4220, 4222, 4224, 4202C, 4208C, 4209C, 4202, 4207, 4200C, 4201, 4214, 4215



Visit our Website for our Lock N Load tutorial!



Folding Walkers

Folding Walkers are NOT all the same. Although they are common and standard in features (most are grey...not our favorite), there are a lot of great accessories to make these folding walkers look and function 1000% better...and they even come in colors!





4080BW5/4080RW5 - Designer Folding Walker - Dual Button Release 4081BW5 - Travel Folding Walker with Bag and Walker Skis

Dual button release provides greater security. Folds to 4" width for easy transport and storage. Easy-release folding mechanism and durable skid resistant rubber tips.

| Item # | Description | Color | Height Adjust. | Dia. | Weight Cap. | Approx. User Ht. |
|---------|---|-------|-----------------|------|-------------|------------------|
| 4080BW5 | Adult folding walker w/ 5" wheels | Blue | 32.25" - 38.25" | 1" | 300 lb | 5'4" - 6'2" |
| 4080RW5 | Adult folding walker w/ 5" wheels | Pink | 32.25" - 38.25" | 1" | 300 lb | 5'4" - 6'2" |
| 4081BW5 | Adult folding walker w/ 5" wheels, walker skis (black) & mobility bag | Blue | 30.5" - 37.5" | 1" | 300 lb | 5'3" - 6'2" |

Tip Size - 40024 Width Between Handles - 17" Overall Width - 22.5" - 25.75" Weight - 6.5 lb





Dimensions: 21.5"w x 16.5"h x 4"d

• Frame detaches from the legs

for compact storage



Dimensions: 18"w x 7"h x 4"d

 Travel bag holds walker legs and keeps dirty wheels and tips away from garments

FOLDING WALKERS





4060/4070 - Folding Walker - Single-button release

Single button release makes folding simple. Folds to 4" width for easy transport and storage. Durable skid resistant rubber tips.

| Item # | Description | Height Adjust. | Dia. | Weight Cap. | Approx. User Ht. |
|---------|-----------------------------------|-----------------|------|-------------|------------------|
| 4060 | Side (hemi) folding walker | 32" - 36.75" | 3/4" | 250 lb | 5'4" - 6'1" |
| 4070D | Adult folding walker | 31.75" - 37.75" | 1" | 300 lb | 5'4" - 6'2" |
| 4070DW5 | Adult folding walker w/ 5" wheels | 32.25" - 38.25" | 1" | 300 lb | 5'4" - 6'2" |
| 4070YW5 | Youth folding walker w/ 5" wheels | 29.25" - 33.25" | 1" | 300 lb | 5'0" - 5'5" |

4060: Tip Size - 10018

4070: Tip Size - 40024 Width Between Handles - 17" Overall Width - 23.25" - 25.75" Weight - 5 - 6 lb









4090P (Pediatric)/4090/4095 (Heavy Duty) - Folding Walker - Dual-button release

Dual-button release provides greater security. Folds to 4" width (4.5" - Pediatric) for easy transport and storage. Pediatric walker is 3" narrower than standard walkers. Easy-release folding mechanism and durable skid resistant rubber tips.

| Item # | Description | Height Adjust. | Dia. | Weight Cap. | Approx. User Ht. |
|---------|--|-----------------|------|-------------|------------------|
| 4090P | Pediatric folding walker | 24.75" - 28" | 1" | 300 lb | 4'7" - 5'0" |
| 4090PW5 | Pediatric folding walker w/ 5 in. wheels | 26.25" - 30" | 1" | 300 lb | 4'7" - 5'0" |
| 4090 | Adult folding walker | 31.75" - 37.75" | 1" | 300 lb | 5'4" - 6'2" |
| 4090Y | Youth folding walker | 29" - 33" | 1" | 300 lb | 5'0" - 5'5" |
| 4090DW3 | Adult folding walker w/ 3" wheels | 32" - 38" | 1" | 300 lb | N/A |
| 4090YW3 | Youth folding walker w/ 3" wheels | 29.25" - 33.25" | 1" | 300 lb | N/A |
| 4090DW5 | Adult folding walker w/ 5" fixed wheels | 32" - 38" | 1" | 300 lb | 5'4" - 6'2" |
| 4090YW5 | Youth folding walker w/ 5" fixed wheels | 29.25" - 33.25" | 1" | 300 lb | 5'0" - 5'5" |
| 4095 | Heavy Duty folding walker | 31" - 41" | 1" | 500 lb | 5'4" - 6'2" |
| 4095DW5 | Heavy Duty folding walker w/ 5" wheels | 31" - 41" | 1" | 500 lb | 5'4" - 6'2" |

4090P: Tip Size - 40024 Dimensions: 26"h x 20"w x 15.75"d Folded Dimensions: 26"h x 20"w x 4.5"d

4090: Tip Size - 40024 Width Between Handles - 17" - 17.5" Overall Width - 22.5" - 25.25" Weight - 5.25 - 6.25 lb

4095DW5: Tip Size - CH-409501 Width Between Handles 20.5" Overall Width 24" Weight 8 lb

53

CHOOSE

Individuality

Cup Holders, Mobility Bags, Flashlights and more ... make your Rolling Walker or Transport Chair **uniquely yours**.



MOBILITY ACCESSORIES



This **gorgeous bag** is perfect for the side of my new powerchair.



The fabric is very sturdy, it's **well made** and you have several options for attachment.

- Real NOVA Fan

Mobility Bags



Features:

- Securely attaches to rolling walkers, folding walkers, transport chairs and wheelchairs
- Spacious interior and outer pocket
- Comes with finger key rings for easy zipper open and close
- Dimensions: 6"h x 9.5"l x 2.5"w (4006) 11"h x 11"l x 3"w (4008) 10.5"h x 11.5"1 x 2.5"w (4009)

| Item # | Description |
|--------|------------------|
| 4006BB | Boho Blossoms |
| 4006BK | Classic Black |
| 4008BB | Boho Blossoms |
| 4008EG | English Garden |
| 4008GA | Enchanted Garden |
| 4008LP | Leopard |
| 4009BK | Classic Black |



Seat and Back Covers



Features:

- Fits on most rolling walkers with a seat and backrest
- Elastic is sewn into the seat cover for an easy, snug fit

*Fits all models with seats up to 14" x 14" (except 4010, 4202, 4207, 4214, 4215, 4216, 4239, 4320, and 4323)

 * 4007SL, 4007BP, 4007GD & 4007SC are faux fur material



Black Puma Item # 4007BP



Grey Dusk Item # 4007GD



Snow Leopard Item # 4007SL



Safari Cheetah Item # 4007SC



English Garden Item # 4007EG



Anchors Aweigh Item # 4007AW



Aloha Blue Item # 4007AB



Boho Blossoms Item # 4007BB

4070/4080/4090/4095 Series Accessories













| Item # | Description | | | | | |
|--------|---|--|--|--|--|--|
| 408SI | 3" fixed wheels | | | | | |
| 408YSI | 3" fixed wheels- youth | | | | | |
| 410SI | 5" fixed wheels- | | | | | |
| 410BL | 5" fixed wheels- Blue | | | | | |
| 410RD | 5" fixed wheels- Red | | | | | |
| 410YSI | 5" fixed wheels- youth | | | | | |
| 412SI | Glide brakes | | | | | |
| 418SI | 3" swivel wheels | | | | | |
| 420SI | 5" swivel wheels | | | | | |
| 422SI | 3" wheel w/ glide brake | | | | | |
| 424SI | 1" leg w/ extra long shaft | | | | | |
| 4248SI | Leg extension combo pack for 4090 (includes 5" wheel & leg extension) | | | | | |
| 426SI | 3" wheels w/ extra long shaft | | | | | |
| 427SI | 5" Heavy Duty Wheels for 4095 | | | | | |
| 428SI | 5" wheels w/ extra long shaft for 4070/4090 | | | | | |
| 431SI | Adjustable legs for 4070/4090 | | | | | |
| 431BL | Legs for 4080B Folding Walker (Pair) | | | | | |
| 431RD | Legs for 4080R Folding Walker (Pair) | | | | | |
| 435SI | Forearm Attachment for 1" Folding Walker | | | | | |
| 440SI | Rear leg w/ tip for 4095 | | | | | |



435SI Forearm Attachment

- Fits 4070/4090
- Clamps included







| Item # | Description | Fits |
|---------|-------------------|---|
| 40023GR | gray rubber tips | 4081 series, 411, 421 |
| 40023BK | black rubber tips | 4081 series, 411, 421 |
| 40024GR | gray rubber tips | 4070/4080/4090/4095 series, 412, 422 |
| 40024BK | black rubber tips | 4070/4080/4090/4095 series, 412, 422 |
| 40028GR | gray glide tips | 4070/4080/4090 series |
| 40029BK | black glide caps | 4070/4080/4090/4095 series |
| 40028 | gray glide skis | 4095 series |
| | | |



MOBILITY ACCESSORIES

Walker Skis Reckalled



Walker Skis help walkers glide easier without additional wear and tear. They are made of a special engineered thermoplastic, polyoxymethylene (POM), designed for high stiffness, low friction, and maximum stability. They are durable, easy-to-clean, and stylish. Most important, unlike tennis balls, they are made specifically for walkers.





Item # 40027GR Gray

Item # 40027BK Black



Folding Walker Accessories





Folding Walker Bags Item # 4001AP (Aloha Pink) Item # 4001BK (Black)

- Attaches securely to folding walkers to add style and hold personal belongings
- Easy-to-access pockets on both front and back



Folding Walker Tray Item # 436T

- Carry items from room to room
- Folds down when not in use
- Cup holders prevent drink spills
- Installs easily
- For 4080 and 4090 series



Walker Basket Item # 437B

- Heavy gauge durable steel
- Includes plastic liner
- For 4090 adult series only



Basket with Plastic Liner Item # 438B

- Fits both 1-button & 2-button walkers
- Plastic Tray/Liner with cup holder included





Walker Tray Item # 439T-R

- Carry items from room to room
- 1/2" raised edge keeps items from
- Holds meals, books, personal items etc.
- Cup holders help prevent drink spills
- Fits most folding walkers
- Holds up to 10 lb

MOBILITY ACCESSORIES

FLASHLIGHT Retail Packaged







Item # FL-2000 *includes battery

Item # FL-1000

- Adds extra light for safety in dark places
- Attaches to most walkers, transport chairs, and wheelchairs
- Rotates 360 degrees

CANE HOLDER Retail Packaged



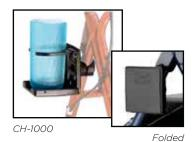




Item # CH-4000R

Attaches to any walker with a 1" diameter frame and provides a perfect and secure home for your cane

FOLDING CUP HOLDER



Item # CH-1000

- Attaches easily to walkers, wheelchairs, bed rails and transport chairs
- Adjusts to hold different sized items
- Folds up when not in use

CUP HOLDER



Item # CH-2000 Item # CH-2000R



Attaches easily to walkers, wheelchairs, bed rails and transport chairs

ADJUSTABLE CUP HOLDER









SWIVEL CUP HOLDER





CH-3000R

Swivels Inward

Item # CH-2100R

Available July 2018

- Attaches easily to walkers, wheelchairs, and bed rails
- Firmly holds containers up to 2.75" diameter
- Adjusts to fit multiple angles

Item # CH-3000R

- Attaches easily to walkers, wheelchairs, bed rails and transport chairs
- Swivels inward to fit through tight spaces
- Adjusts to hold different sized items

MOBILITY ACCESSORIES

BASKET COVER BAG



Item # 4200P

- Easy-Access Velcro Top
- Water Resistant
- Item # 4200P for 4200/4201/4202/4207/4203/4212 basket

HANGING WALKER POUCH





Item # P4200SB (Aloha)
Item # 4001WP (Black)

- Fits all folding and 4200 series walkers
- Velcros to front crossbar of folding walker or backrest of 4200 series
- Extra storage for lightweight objects

TRAVEL BAG





Item # 4000TB

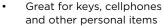
- Fits all folding, rolling walkers, and transport chairs (except 330, 332, 352)
- Nylon bag, perfect for airline travel or storage
- 34"w x 26.5"h x 9.25"d

MOBILITY WRISTLETS





Item # BGM01 (Black)
Item # BGM04 (Zebra)



- Attaches to any tube with slip-resistant velcro
- Works great on a cane or walker







Item # 4000T

- Carry food, drinks, and various personal belongings
- Fits 4202, 4207, 4010, 4214, 4215



CHOOSE

togetherness

Transport Chairs are about going places, being together and experiencing life ... **together.**



TRANSPORT CHAIRS & WHEELCHAIRS

Ifeel safe, very comfortable and secure riding in my NOVA.



My family can easily take me to many places that

were not accessible to me before.



- Real NOVA Fan

STEEL TRANSPORT CHAIRS

309

Item # 309 (Hammertone)



FEATURES

Carbon steel frame
Fixed full-length arms
Quick release fold-down back
Locking rear wheels
Non-skid foot plates & heel loops
Foldable
19" Seat Height
Back Height from Seat: 18.25"

8" Wheels OPTIONS

Travel Bag Flashlight Attachment Designer Mobility Bags



HCPCS # E1038

319

Item # 319B



Item # 319BK



Item # 319R



Item # 319C

FEATURES

Carbon steel frame
Fixed full-length arms
Quick release fold-down back
Locking rear wheels
Non-skid foot plates & heel loops
Foldable
19.75" Seat Height
Back Height from Seat: 17.75"

8" Wheels OPTIONS

Travel Bag Flashlight Attachment Designer Mobility Bags



HCPCS # E1038

| Item # | Weight Capacity | Overall Weight | Width btw Arms | Arm Height from Seat | Seat Dimensions | Overall Dimensions | Overall Folded Dimensions |
|--------|--------------------|-------------------|-------------------|-------------------------|--------------------|---------------------------|------------------------------|
| 309 | 300 lb | 23 lb | 16.5" | 11.25" | 19"w x 15.75"d | 39.5"h x 23.5"w x 27"d | 31.5"h x 10"w x 26.5"d |
| 319 | 300 lb | 22.75 lb | 16.5" | 11" | 19"w x 15.75"d | 39.75"h x 23.5"w x 27.5"d | 31.5"h x 9.75"w x 26.5"d |

329

Item # 329B

Item # 329BK

Item # 329R



FEATURES

Lightweight aluminum frame
Fixed full-length arms
Quick release fold-down back
Locking rear wheels
Non-skid foot plates & heel loops
Foldable

19.5" Seat Height Back Height from Seat: 18.25"

8" Wheels

OPTIONS

Travel Bag Flashlight Attachment Designer Mobility Bags



HCPCS # E1038

329CP

Item # 329CP



FEATURES

Lightweight aluminum frame
Fixed full-length arms
Quick release fold-down back
Locking rear wheels
Non-skid foot plates & heel loops
Foldable
19.5" Seat Height
Back Height from Seat: 18.25"
8" Wheels

OPTIONS

Travel Bag Flashlight Attachment Designer Mobility Bags



HCPCS # E1038

| Item # | Weight Capacity | | | Arm Height from Seat | Seat Dimensions | Overall Dimensions | Overall Folded Dimensions |
|--------|--------------------|---------|-------|-------------------------|--------------------|------------------------|------------------------------|
| 329 | 300 lb | 19.5 lb | 16.5" | 11" | 19"w x 15.75"d | 39.5"h x 23.5"w x 28"d | 31.25"h x 9.5"w x 26.75"d |
| 329CP | 300 lb | 19.5 lb | 16.5" | 11" | 19"w x 15.75"d | 39.5"h x 23.5"w x 28"d | 31.25"h x 9.5"w x 26.75"d |

327

Item # 327B

FEATURES

Item # 327R

Lightweight aluminum frame Fixed full-length arms Quick release fold-down back Locking rear wheels Non-skid foot plates & heel loops Foldable 19.5" Seat Height Back Height from Seat: 18.25"

8" Wheels **OPTIONS**

Travel Bag Flashlight Attachment Designer Mobility Bags



HCPCS # E1038

330

Item # 330B



FEATURES

Lightweight aluminum frame Fixed full-length arms Quick release fold-down back Hand brakes & Locking rear wheels Non-skid foot plates & heel loops Foldable 19.5" Seat Height Back Height from Seat: 19.25"

OPTIONS

Travel Bag Flashlight Attachment Designer Mobility Bags



HCPCS # E1038

| Item # | Weight Capacity | | | Arm Height from Seat | Seat Dimensions | Overall Dimensions | Overall Folded Dimensions |
|-----------|--------------------|----------|--------|-------------------------|--------------------|-------------------------|------------------------------|
| 327 | 300 lb | 19.5 lb | 14.5" | 11" | 16.75"w x 15.75"d | 39.5"h x 20.75"w x 28"d | 31.25"h x 9.5"w x 26.75"d |
| 330 | 300 lb | 24.75 lb | 17.25" | 12.5" | 19.75"w x 15.75"d | 40.5"h x 24"w x 30.5"d | 32.5"h x 10"w x 29.25"d |

377 Retail Packaged

21"



Item# 377B-R

32"



FEATURES

Lightweight aluminum compact frame

Fixed desk arms

Quick release fold-down back

Locking rear wheels

Non-skid foot plates

Foldable

19" Seat Height

Back Height from Seat: 15.25"

8" Wheels



Travel Bag

Flashlight Attachment

Designer Mobility Bags



HCPCS # E1038

379

Item # 379B



FEATURES

Item # 379BK

Item # 379R



Ultra lightweight aluminum compact frame

Fixed desk arms

Quick release fold-down back

Locking rear wheels

Non-skid foot plates

Foldable

19" Seat Height

Back Height from Seat: 15.25"

8" Wheels

OPTIONS

Travel Bag

Flashlight Attachment



HCPCS # E1038

| Item # | Weight Capacity | | | Arm Height from Seat | Seat Dimensions | Overall Dimensions | Overall Folded Dimensions |
|-----------|--------------------|----------|-------|-------------------------|--------------------|------------------------|------------------------------|
| 377 | 250 lb | 20 lb | 17.5" | 8.75" | 17.75"w x 16"d | 37"h x 22.5"w x 29.5"d | 29.5"h x 9.25"w x 23.25"d |
| 379 | 300 lb | 18.75 lb | 17.5" | 9" | 18"w x 16"d | 37"h x 22.5"w x 30"d | 29.5"h x 9.75"w x 23.75"d |

332



Item # 332B



FEATURES

Item # 332R



Lightweight aluminum frame Flip-up desk arms Hand brakes & Locking rear wheels Non-skid foot plates & heel loops Foldable 20" Seat Height Back Height from Seat: 17.75"

OPTIONS

Travel Bag Flashlight Attachment Designer Mobility Bags



HCPCS # E1039

349

Item # 349B



FEATURES

Item # 349R



Flip-up desk arms Quick release fold-down back Locking rear wheels Non-skid foot plates & heel loops Foldable 19" Seat Height Back Height from Seat: 18" 8" Wheels

Lightweight aluminum frame

OPTIONS

Travel Bag Flashlight Attachment Designer Mobility Bags



HCPCS # E1038

| Item # | Weight Capacity | | Width btw Arms | Arm Height from Seat | Seat Dimensions | Overall Dimensions | Overall Folded Dimensions |
|--------|--------------------|----------|-------------------|-------------------------|--------------------|------------------------|------------------------------|
| 332 | 400 lb | 27.75 lb | 22" | 9.75" | 21.5"w x 15.5"d | 38"h x 28.5"w x 30"d | 38"h x 11"w x 30.5"d |
| 349 | 300 lb | 23 lb | 19.25" | 10" | 18.5"w x 15.5"d | 38.5"h x 25"w x 28.5"d | 30.5"h x 12.5"w x 26.75"d |

352

Item # 352B



FEATURES

Item # 352R



Lightweight aluminum frame
Flip-up desk arms
Quick release fold-down back
Hand brakes & Locking rear wheels
Non-skid foot plates & heel loops
Foldable
19.75" Seat Height

Back Height from Seat: 17.75" 8" Front Wheels & 12" Rear Wheels

OPTIONS

Travel Bag Flashlight Attachment Designer Mobility Bags



HCPCS # E1038

ELEVATING LEGRESTS FOR WHEELCHAIR

Item # W-7001

• For 5000/6000/7000 Series



| Item # | Weight | Overall | Width btw | Arm Height | Seat | Overall | Overall Folded |
|--------|----------|---------|-----------|------------|-----------------|-------------------------|--------------------------|
| | Capacity | Weight | Arms | from Seat | Dimensions | Dimensions | Dimensions |
| 352 | 300 lb | 27.5 lb | 19.25" | 10" | 18.5"w x 15.5"d | 38.25"h x 25.5"w x 31"d | 30.5"h x 12.5"w x 29.5"d |

5060S & 5080S

16"/18" SEAT WIDTHS

5060S/5080S - Full arms with s/a footrests 5060SE/5080SE - Full arms with elevating leg rests Alternative configurations of wheelchairs can be dropshipped

FEATURES

Hammertone finish
Fixed full-length arms
Dual axle positions for seat height conv.
Includes back pocket
"Easy Adjust" foot riggings
Black vinyl upholstery
20" Seat Height
Back Height from Seat:

15" (5060) / 14.75" (5080S)



| Item # | | | | Arm Height from Seat | Seat Dimensions | Overall Dimensions | Overall Folded Dimensions |
|--------|--------|-------|--------|-------------------------|--------------------|--------------------------|------------------------------|
| 5060S | 300 lb | 34 lb | 13.75" | 9.5" | 16"w x 16"d | 36"h x 23.25"w x 30.25"d | 36"h x 10.75"w x 29.75"d |
| 5080S | 300 lb | 36 lb | 15.75" | 10" | 18"w x 16"d | 36"h x 24.5"w x 31.25"d | 35.5""h x 11.25"w x 30.25"d |

5165S & 5185S

16"/18" SEAT WIDTHS

5165S/5185S - Desk arms with s/a footrests
5165SE/5185SE - Desk arms with elevating leg rests
5166S/5186S - Full arms with s/a footrest
5166SE/ 5186SE - Full arms with elevating leg rests
Alternative configurations of wheelchairs can be dropshipped

FEATURES

Hammertone finish
Detachable/reversible desk arms
Dual axle positions for seat height conv.
Includes back pocket
"Easy Adjust" foot riggings
Black vinyl upholstery
20" Seat Height
Back Height from Seat: 15.25"



HCPCS # K0001

| Item # | Weight Capacity | | | Arm Height from Seat | Seat Dimensions | Overall Dimensions | Overall Folded Dimensions |
|--------|--------------------|-------|--------|-------------------------|--------------------|-------------------------|------------------------------|
| 5165S | 300 lb | 38 lb | 16.25" | 9" | 16"w x 16"d | 35.25"h x 24"w x 31.5"d | 35.25"h x 12"w x 30.75"d |
| 5185S | 300 lb | 39 lb | 18.25" | 9" | 18"w x 16"d | 35.25"h x 26"w x 31.5"d | 35.25"h x 12.25"w x 30.75"d |

5160S & 5180S

16"/18" SEAT WIDTHS

5160S/5180S - Desk arms with s/a footrests
5160SE/5180SE -Desk arms with elevating leg rests
5161S/5181S - Full arms with s/a footrest
5161SE/ 5181SE - Full arms with elevating leg rests
Alternative configurations of wheelchairs can be
dropshipped

FEATURES

Hammertone finish
Detachable/reversible desk arms
Dual axle positions for seat height conv.
Includes back pocket
"Easy Adjust" foot riggings
Black nylon upholstery
20" Seat Height
Back Height from Seat: 15.25"





HCPCS # K0003

| Item # | | | Width btw Arms | Arm Height from Seat | Seat Dimensions | Overall Dimensions | Overall Folded Dimensions |
|--------|--------|-------|-------------------|-------------------------|--------------------|---------------------------|------------------------------|
| 5160S | 300 lb | 33 lb | 16.25" | 9" | 16"w x 16"d | 35.5"h x 24.25"w x 31.5"d | 35.25"h x 12.75"w x 30.5"d |
| 5180S | 300 lb | 33 lb | 18.25" | 9" | 18"w x 16"d | 35.5"h x 26.25"w x 31.5"d | 35.25"h x 12.75"w x 30.5"d |

5200S

20" SEAT WIDTH

5200S - Desk arms with s/a footrests
5200SE - Desk arms with elevating leg rests
5201S - Full arms with s/a footrest
5201SE - Full arms with elevating leg rests
Alternative configurations of wheelchairs can be dropshipped

FEATURES

Hammertone finish
Detachable/reversible desk arms
Dual axle positions for seat height conv.
Includes back pocket
"Easy Adjust" foot riggings
Black nylon upholstery
20" Seat Height

Back Height from Seat: 15.25"



HCPCS # K0003

| Item # | Weight | Overall | Width btw | Arm Height | Seat | Overall | Overall Folded |
|--------|--------|---------|-----------|------------|-------------|---------------------------|-------------------------|
| | Cap. | Weight | Arms | from Seat | Dimensions | Dimensions | Dimensions |
| 52005 | 325 lh | 33 5 lh | 20 25" | ٥" | 20"w v 16"d | 35 5"h v 28 25"w v 31 5"d | 35 25"h v 13"w v 30 5"d |

5220S & 5240S

22"/24" SEAT WIDTHS

5220S/5240S - Desk arms with s/a footrests
5220SE/5240SE - Desk arms with elevating leg rests
5221S/5241S - Full arms with s/a footrest
5221SE/ 5241SE - Full arms with elevating leg rests

Alternative configurations of wheelchairs can be dropshipped

FEATURES

Hammertone finish
Detachable/reversible desk arms
Dual axle positions for seat height conv.
Includes back pocket
"Easy Adjust" foot riggings
Black vinyl upholstery
20" Seat Height
Back Height from Seat: 15.25"





HCPCS # K0007

| Item # | | | Width btw Arms | Arm Height from Seat | Seat Dimensions | Overall Dimensions | Overall Folded Dimensions |
|--------|--------|-------|-------------------|-------------------------|--------------------|-------------------------|------------------------------|
| 5220S | 350 lb | 53 lb | 22.75" | 9" | 22"w x 18"d | 36"h x 30.5"w x 33.75"d | 36.25"h x 12.75"w x 33.25"d |
| 5240S | 425 lb | 54 lb | 24.75" | 8.5" | 24"w x 18"d | 36"h x 32.5"w x 33.75"d | 36.25"h x 13"w x 33.25"d |

7160L & 7180L

16"/18" SEAT WIDTHS

7160L/7180L - Flip back desk arms with s/a footrests
7160LE/7180LE - Flip back desk arms w/ elevating leg rests
7161L/7181L - Flip back full arms with s/a footrests
7161LE/7181LE - Flip back full arms w/ elevating leg rests
Alternative configurations of wheelchairs can be dropshipped

FEATURES

Hammertone finish
Flip back desk arms
Dual axle positions for seat height conv.
Includes back pocket
"Easy Adjust" foot riggings
Black nylon upholstery
Includes anti-tippers
20" Seat Height

Back Height from Seat: 16.25"



HCPCS # K0004

| Item # | | | Width btw Arms | Arm Height from Seat | Seat Dimensions | Overall Dimensions | Overall Folded Dimensions |
|--------|--------|-------|-------------------|-------------------------|--------------------|---------------------------|------------------------------|
| 7160L | 300 lb | 32 lb | 16.25" | 10.5" | 16"w x 16"d | 36.25"h x 23.5"w x 31.5"d | 36.25"h x 11.75"w x 30.5"d |
| 7180L | 300 lb | 33 lb | 17.75" | 10.5" | 18"w x 16"d | 36.25"h x 25.5"w x 31.5"d | 36.25"h x 11.75"w x 30.5"d |

7200L

20" SEAT WIDTH

7200L - Flip back desk arms with s/a footrests 7200LE - Flip back desk arms w/ elevating leg rests 7201L - Flip back full arms with s/a footrests 7201LE - Flip back full arms w/ elevating leg rests Alternative configurations of wheelchairs can be dropshipped

FEATURES

Hammertone finish Flip back desk arms Dual axle positions for seat height conv. Includes back pocket "Easy Adjust" foot riggings Black nylon upholstery **Includes anti-tippers** 20" Seat Height Back Height from Seat: 16.25"



HCPCS # K0004

| Item # | | | Width btw Arms | Arm Height from Seat | Seat Dimensions | Overall Dimensions | Overall Folded Dimensions |
|--------|--------|-------|-------------------|-------------------------|--------------------|---------------------------|------------------------------|
| 7200L | 300 lb | 33 lb | 20.25" | 10.5" | 20"w x 16"d | 36.25"h x 27.5"w x 31.5"d | 36.25"h x 11.75"w x 30.5"d |

6160S, 6180S & 6200S

16"/18"/20" SEAT WIDTHS

6160S - Recliner, detachable full arms, elevating leg rests 6180S - Recliner, detachable full arms, elevating leg rests 6200S - Recliner, detachable full arms, elevating leg rests

FEATURES

6180S

6200S

300 lb

Hammertone finish Padded headrest Detachable full arms Reclines to full 180 degree position Includes back pocket "Easy Adjust" foot riggings Flame retardant black vinyl upholstery Includes anti-tippers 19.5" Seat Height

51 lb

51 lb

20.25"

8.5"

Back Height from Seat: 30" 6160S 300 lb 49 lb 16.25" 8.5" 16"w x 18"d 48.75"h x 24.25"w x 36"d 37.25"h x 11.75"w x 34.5"d 300 lb 18.25" 8.5" 18"w x 18"d 48.75"h x 25.75"w x 36"d 37.25"h x 11.75"w x 34.5"d



20"w x 18"d

48.75"h x 28.25"w x 36"d

37.75"h x 12"w x 35.25"d



We use our bathrooms more than any other room in the house, so it's important to be proactive and prevent falls.



BATHROOM SAFETY



Purchased a 9026 Bath Bench with Hand Held Shower extender with 5 settings so he is able to shower sitting down now ...



... be loves it! Life is great!

- Real NOVA Fan

Wall Grab Bars



8012-R - 8032-R

1.5" wall stand-off • 2.75" fixed flange • rubber gaskets 1" diameter tubing • knurled grip (chrome only)

| Item # | Description |
|----------|----------------------------|
| 8012CH-R | 12" WALL GRAB BAR - CHROME |
| 8016CH-R | 16" WALL GRAB BAR - CHROME |
| 8018CH-R | 18" WALL GRAB BAR - CHROME |
| 8024CH-R | 24" WALL GRAB BAR - CHROME |
| 8032CH-R | 32" WALL GRAB BAR - CHROME |
| 8012PC-R | 12" WALL GRAB BAR - IVORY |
| 8016PC-R | 16" WALL GRAB BAR - IVORY |
| 8018PC-R | 18" WALL GRAB BAR - IVORY |
| 8024PC-R | 24" WALL GRAB BAR - IVORY |
| 8032PC-R | 32" WALL GRAB BAR - IVORY |



Luxury Grab Bars Retail Packaged



8618-R & 8624-R

1.5" wall stand-off • 2.75" fixed flange • rubber gaskets 1.25" bar diameter • textured hand grip

- Corrosion resistant
- Textured surface for improved grip
- Limited Lifetime Warranty
- · Heavy duty steel handle with reinforced plastic flange
- · Hardware included

| Item # | Description |
|---------|----------------------------|
| 8618B-R | 18" WALL GRAB BAR - BRONZE |
| 8618N-R | 18" WALL GRAB BAR - NICKEL |
| 8624B-R | 24" WALL GRAB BAR - BRONZE |
| 8624N-R | 24" WALL GRAB BAR - NICKEL |





Steel reinforced plastic flange provides optimum strength



Suction Cup Balance Assist Bar 8212-R



- Installs quickly; perfect for home or travel use
- Provides added support when entering and leaving a bath tub or shower
- Easy to attach and remove
- Secure suction indicator displays green for secure and red for not secure
- No tools required
- 5"l x 3.5"h



Tub Grab Bar 8220-R



- Provides added support when entering and leaving a bath tub or shower
- Made of 1" powder coated steel tubing
- Rubber contact points
- Clamp adjusts from 3" 6"w
- Dimensions: 19"h x 6"w
- · Weight Capacity: 250 lb




Bath Seat Cushion 9601B-R (Blue)/ 9601W-R (White)



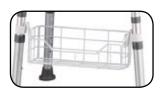
- · Adds comfort while bathing
- Non-slip Velcro strap prevents cushion from sliding
- Fits all standard sized bath seats
- Cushion dimensions: 15"w x 7"d





Rubber Bath Mats 9350-R (White Shell) 9351W-R (White) 9351-R (Blue)

- Attaches securely to tub surface and helps prevent slipping
- Anti-fungal treated
- 15.75"w x 27.5"l



Bath Seat Basket 9605-R



- Holds bath essentials conveniently within reach to avoid bending, turning and twisting
- Easily attaches to the seat frame with included hardware
- Fits all standard size bath seats with 7/8" or 1" tube diameter
- Coated steel wire is rust resistant
- Dimensions: 12"w x 4"h x 4"d
- · Color: White



Holder for Hand Held Shower (9306-R), Bath Seat Cushion (9601B-R) and Bath Seat Basket (9605-R) on Bath Seat (9037)



Shower Diverter Valve 9305-R

 Designed to divert water between your shower head and hand-held shower





Holder for Hand Held Shower 9306-R

- Attaches to most bath seat arms (3/4" diameter tube) or legs (1" diameter tube)
- Securely holds hand held shower in place for safety and convenience





Suction Cup Showerhead Holder 8213-R

- Showerhead is in easy reach when seated or bathing children
- Suction cup can be quickly removed and relocated as often as you like
- Convenient when bathing pets or cleaning out the tub



Hand Held Shower Set 9301-R (2 Function) 9311-R (Deluxe 5 Function)

- Extra long 84" reinforced hose allows user to shower while seated
- On/Off switch allows for water flow control
- · Includes wall mounting holder
- 5 Settings: Regular, Shower Spray, Massage, Water Drip, Shower Stop (9311-R only)





8214N-R

Suction Cup Hook Holder

8214B-R (Bronze) 8214N-R (Nickel)



- Hook allows for hanging shower accessories within easy reach
- Easy to attach and remove





8216B-R 8216N-R

Suction Cup Assist Bar

8216B-R (Bronze) 8216N-R (Nickel)



- Installs quickly; perfect for home or travel use
- Provides added support when entering and leaving a bath tub or shower
- Easy to attach and remove

78



Bath/Shower Stool

9005 9006-R



- Great for use in small areas (9005)
- Great for travel and easy to store (9006-R)
- Tool-free assembly in minutes (9006-R)
- · Adjustable height aluminum frame
- Latex-free rubber tips
- Available in brown box (9006)



Deluxe Bath Seat with Arms & Back 9016 & 9026

- Arms provide support for sitting and rising
- · Adjustable height aluminum frame
- · Latex-free rubber tips
- Removable back (9026 only)



Bath & Shower Seat with Arms & Back 9035-R & 9036-R

- Great for travel and easy to store
- Tool-free assembly in minutes
- Arms provide support for sitting & rising
- Adjustable height aluminum frame
- Latex-free rubber tips
- Available in brown box (9036)



Bath Seat with Arms, Back & U-Shaped Cutout 9037

- U-shaped cutout for improved hygiene
- Great for travel and easy to store
- Tool-free assembly in minutes
- Arms provide support for sitting & rising
- Adjustable height aluminum frame
- Latex-free rubber tips

| Item # | Weight Capacity | Overall Weight | Width btw Arms | Seat Height | Seat Dimensions | Overall Dimensions |
|--------|-----------------|----------------|----------------|-----------------|-----------------|--------------------|
| 9005 | 300 lb | 4 lb | - | 13.75" - 19.75" | 12.5"w x 12.5"d | 14.5"w x 14.5"d |
| 9006-R | 300 lb | 5 lb | - | 15.5" - 20.25" | 12.5"w x 12.5"d | 15"w x 15"d |
| 9016 | 300 lb | 5 lb | 19.25" | 16" - 21" | 15.75"w x 13"d | 21.5"w x 18.5"d |
| 9026 | 300 lb | 7 lb | 19.25" | 16" - 21" | 15.75"w x 13"d | 21.5"w x 19"d |
| 9035-R | 300 lb | 6 lb | 19.25" | 16" - 21" | 15.75"w x 13"d | 21.5"w x 18.5"d |
| 9036-R | 300 lb | 8 lb | 19.25" | 16" - 21" | 15.75"w x 13"d | 21.5"w x 19.5"d |
| 9037 | 300 lb | 7 lb | 19.25" | 16" - 21" | 15.75"w x 13"d | 21.5"w x 19.5"d |



Adjustable Bath Benches with Removable Back

9010 & 9020

- Removable back (9020 only) · Adjustable height aluminum frame
- Multiple drainage holes
- Latex-free rubber tips (40025GR)
- Built-in hand held shower holder



Heavy Duty Bath Bench 9013 & 9023

- · Adjustable height aluminum frame
- · Built-in hand held shower holder
- · Latex-free rubber tips
- Removable back (9023 only)



Bath & Shower Seat 9121-R & 9101-R

- Great for travel and easy to store
- Tool-free assembly in minutes
- Built-in hand held shower holder
- · Adjustable height aluminum frame
- Latex-free rubber tips
- Removable back (9101-R only)
- Available in brown box (9121, 9101)



Hygienic Adjustable Bath Benches 9050 & 9060

- U-shaped design for cleaning purposes
- · Adjustable height aluminum frame
- Latex-free rubber tips
- Removable back (9060 only)

| Item # | Weight Capacity | Overall Weight | Seat Height | Seat Dimensions | Overall Dimensions |
|--------|-----------------|----------------|---------------|-----------------|--------------------|
| 9010 | 300 lb | 5 lb | 13.5" - 20.5" | 20"w x 12"d | 20"w x 18.25"d |
| 9020 | 300 lb | 7 lb | 13.5" - 20.5" | 20"w x 12"d | 20"w x 19.5"d |
| 9013 | 500 lb | 5 lb | 15.5" - 21.5" | 20"w x 12"d | 20"w x 18.25"d |
| 9023 | 500 lb | 7 lb | 15.5" - 21.5" | 20"w x 12"d | 20"w x 19"-20.5"d |
| 9121-R | 300 lb | 6 lb | 15.5" - 20.5" | 20"w x 12"d | 20"w x 18"d |
| 9101-R | 300 lb | 6 lb | 15.5" - 20.5" | 20"w x 12"d | 20"w x 19.5"d |
| 9050 | 300 lb | 5 lb | 14" - 21" | 19"w x 12.75"d | 20"w x 17.5"d |
| 9060 | 300 lb | 6 lb | 14" - 21' | 19"w x 12.75"d | 20"w x 19.5"d |



Deluxe Adjustable Bath Benches 9120-R & 9100-R 9201-R (Red Safety Handle Only)

- Safety handle for extra support and balance can be attached to either side
- Built-in hand held shower holder
- Adjustable height aluminum frame
- Latex-free rubber tips
- Available in brown box (9120, 9100)



Tub Shower Board with Red Safety Handle 9200

- Width Adjusts to attach securely to most bathtubs
- · Built-in soap holder
- Rubber covered clamps resist slipping and protect surfaces from scratching



Bath Seat with Back 9131-R





- Tool-free assembly in under 5 minutes
- Ergonomic, oversized seat supports up to 500 lb
- Stylish and modern colors give a classic feel to your bath
- Slip-resistant rubber tips add stability
- Non-corrosive aluminum legs will not rust



Swivel Bath Transfer Seat 9405

- Swivels 360 degrees and locks into four 90 degree positions
- Allows patient to be transferred into seat and swiveled into showering position
- Width between arms: 18.5"

| Item # | Weight Capacity | Overall Weight | Seat Height | Seat Dimensions | Overall Dimensions |
|--------|-----------------|----------------|-----------------|-------------------|--------------------|
| 9120-R | 300 lb | 6 lb | 14.75" - 20.75" | 19.75"w x 16.25"d | 19.5"w x 19"d |
| 9100-R | 300 lb | 8 lb | 14.75" - 20.75" | 19.75"w x 16.25"d | 19.5"w x 19"d |
| 9131-R | 500 lb | 6 lb | 15" - 19" | 17"w x 14.5"d | 19"w x 17.5"d |
| 9200 | 250 lb | 7 lb | - | 14.5"w x 14.5"d | 31"l x 14.5"w |
| 9405 | 250 lb | 11 lb | - | 16"w x 15.75"d | 20.75"w x 20.5"d |



Foldable Shower Chair 9400 with Back

- Great for travel/easy to store
- · Folds and unfolds quickly
- U-shaped design for cleaning purposes
- Arms provide support for sitting and rising
- · Adjustable height aluminum frame
- · Latex-free rubber tips



Shower Stool with Arms 9402

- U-shaped design for cleaning purposes
- Arms provide support for sitting and rising
- Adjustable height aluminum frame
- Latex-free rubber tips



Shower Chair with Back 9401

- U-shaped design for cleaning purposes
- · Arms provide support for sitting and rising
- Adjustable height aluminum frame
- · Latex-free rubber tips



Wall Mounted Shower Seat 9404

- Mounts directly to shower wall
- Saves space by folding up when not in use
- Includes wall mount anchors
- · Adjustable height aluminum frame
- Latex-free rubber tips

| Item # | Weight Capacity | Overall Weight | Width Adj. | Width btw Arms | Seat Height | Seat Dimensions | Overall Dimensions |
|--------|-----------------|----------------|-------------|----------------|----------------|-----------------|--------------------|
| 9400 | 250 lb | 9 lb | - | 19" | 17.75" - 20.5" | 16"w x 15.75"d | 20.75"w x 20.5"d |
| 9401 | 250 lb | 9 lb | - | 19" | 17.75" - 20.5" | 16"w x 15.75"d | 21.5"w x 20.5"d |
| 9402 | 250 lb | 7 lb | - | 19" | 17.75" - 20.5" | 16"w x 15.75"d | 21.25"w x 17.25"d |
| 9404 | 250 lb | 7 lb | 5" (folded) | - | - | 16"w x 15.75"d | 18.5"w x 19.5"d |



Deluxe Transfer Bench with Back 9070

- Built-in soap holder and hand held shower holder
- Converts easily for left or right hand transfers
- Adjustable height aluminum frame
- Latex-free rubber tips & suction tips



Transfer Bench with Back 9071

- · Converts easily for left or right hand transfers
- · Adjustable height aluminum frame
- Latex-free rubber tips & suction tips



Portable Bath Transfer Bench



- Tool-free assembly in minutes
- Converts easily for left or right hand transfers
- · Adjustable height aluminum frame
- Latex-free rubber tips & suction tips
- · Great for travel and easy to store
- Available in brown box (9072)



Padded Transfer Bench/Commode 9073

- · Converts easily for left or right hand transfers
- · Removable seat for easy cleaning
- Bucket and lid included
- · Adjustable height aluminum frame
- Latex-free rubber tips & suction tips

| ltem # | Weight Capacity | Overall Weight | Seat Height | Seat Dimensions | Overall Dimensions |
|--------|-----------------|----------------|---------------|-----------------|--------------------|
| 9070 | 300 lb | 11 lb | 18.5" - 23" | 31.5"w x 14.5"d | 33.5"w x 19.5"d |
| 9071 | 300 lb | 11 lb | 17" - 21" | 27"w x 16.5"d | 31"w x 21.5"d |
| 9072-R | 300 lb | 10 lb | 17.75"-21.75" | 27"w x 16.25"d | 30.50"w x 21.25"d |
| 9073 | 300 lb | 11 lb | 19" - 23" | 27"w x 14"d | 36"w x 19.5"d |



Heavy Duty Transfer Bench 9075

- · Converts easily for left or right hand transfers
- Adjustable height aluminum frame
- · Latex-free rubber tips & suction tips



Padded Transfer Bench 9080

- Padded seat and back add comfort when bathing
- Converts easily for left or right hand transfers
- · Adjustable height aluminum frame
- Latex-free rubber tips & suction tips



Male Urinal Bag





- · Hygienic bag with super-absorbent pad
- · Quickly transitions body fluids into a gel
- Eliminates odors, spills, splashes and the need for hand-cleaning



CareBag Commode Liner Packaged



- PA-1080
- Medical grade bag containing a super absorbent pad that quickly transitions body fluids into a gel, thus completely eliminating any odors, spills & splashes
- Provides convenience & safety for Patient, Caregiver & Family
- No more hand-cleaning of soiled pail
- No handling of feces or urine
- Eliminates odor from bodily waste
- · Convenient drawstring closure for easier cleanup
- Pad absorbs 17 oz. of body fluids

| Item # | Weight Capacity | Overall Weight | Seat Height | Seat Dimensions | Overall Dimensions |
|--------|-----------------|----------------|-----------------|-----------------|--------------------|
| 9075 | 500 lb | 17.5 lb | 16.75" - 21.75" | 27"w x 16.25"d | 30.75"w x 21.5"d |
| 9080 | 300 lb | 11 lb | 17.5" - 21.5" | 23.5"w x 16"d | 31.5"w x 23"d |



Bucket, Lid, and Splash Guard 84508 & 8450S

- 8450B Bucket and lid for 8450 Bedside Commode
- 8450S Splash Guard for 8450 Bedside Commode
- Overall Dimensions: 13"w x 8"h



Folding Commode



8700-R

- Can be used beside the bed and over the toilet as a raised toilet seat with arms
- Ideal for travel: folds and unfolds in seconds
- Adjustable height steel frame
- Bucket, lid, and splash guard included
- Toilet seat opening: 8"w x 9.5"d
- Available in brown box (8700) and packed as single (8700-S)



3-in-1 Commode 8450 with Back

- Can be used beside the bed and over the toilet as a raised toilet seat with arms
- · Adjustable height steel frame
- Bucket, lid, and splash guard included
- Toilet seat opening: 8.5"w x 9.5"d



Updated 8805 model available July 2018

Drop-Arm Transport Chair Commode 8805

- Arms drop for easy patient transfer
- 4" swivel wheels with locking casters
- Padded seat fits over commode and converts into transport chair
- Bucket & lid included
- Removable, swing away footrests
- Bucket can be removed without lifting user or raising seat
- NOT FOR USE IN SHOWER
- Toilet Seat Opening: 9"w x 10"d

| Item # | Weight Cap. | Overall Weight | Width btw Arms | Seat Height | Seat Dimensions | Overall Dimensions |
|--------|-------------|----------------|----------------|--------------------|-------------------|--------------------|
| 8450 | 350 lb | 11 lb | 17.75" | 16.25" - 22.25" | 13.25"w x 14.25"d | 25.25"w x 18.75"d |
| 8700-R | 300 lb | 14 lb | 18" | 15.5" - 21.5" | 113.5"w x 16"d | 22"w x 22"d |
| 8805 | 250 lb | 29 lb | 18" | 19" (20.5" w/ pad) | 17.25"w x 17"d | 19.5"w x 23"d |



Heavy Duty Commode 8580

- Extra-large seat provides added support
- Bucket and lid included
- · Adjustable height steel frame
- Toilet seat opening: 9.5"w x 11"d



Heavy Duty Transfer Commode 8582

- Extra-large seat provides added support
- Bucket, lid, and splash guard included
- Adjustable height steel frame
- Toilet Seat Opening: 8.75"w x 10.5"d



Heavy Duty Transfer Commode 8583 with Drop-Arm

- · Arms drop for easy patient transfer
- Extra-large seat provides added support
- Bucket and lid included
- · Adjustable height steel frame
- Toilet Seat Opening: 8.75"w x 10.25"d



Heavy Duty Transfer Commode 8590 with Drop-Arm

- · Arms drop for easy patient transfer
- Extra-large seat provides added support
- Bucket and lid included
- Toilet Seat Opening: 10"w x 13"d

| Item # | Weight Capacity | Overall Weight | Width btw Arms | Seat Height | Seat Dimensions | Overall Dimensions |
|--------|-----------------|----------------|----------------|-----------------|-------------------|--------------------|
| 8580 | 450 lb | 23 lb | 26.5" | 19.25" - 23" | 23"w x 18.25"d | 34"w x 25"d |
| 8582 | 500 lb | 18 lb | 23" | 16.25" - 23.25" | 23.25"w x 17.75"d | 26.75"w x 24"d |
| 8583 | 500 lb | 22 lb | 24.25" | 19.5" | 22.75"w x 18.25"d | 26.75"w x 24"d |
| 8590 | 800 lb | 33 lb | 25.25" | 18.5" | 25.75"w x 21"d | 29.25"w x 23.75"d |



Shower Chair/Commode 8800

- Waterfall armrests and padded seat
- 4" rust-resistant swivel wheels with locking casters
- · Bucket and lid included
- Improved design reduces gap between seat and bucket and allows for easy slide-in/ slide-out of bucket
- Toilet seat opening: 8.75"w x 10.5"d



Deluxe Shower Chair / Commode 8801

- Waterfall armrests and padded seat
- 4" swivel wheels with locking casters
- · Bucket and lid included
- Removable, swing away footrests
- Toilet seat opening: 8.75"w x 10.5"d



Drop-Arm Commode 8900W

- Arms drop for easy patient transfer
- · Bucket, lid, and splash guard included
- Available in Gray and Chrome
- · Adjustable height steel frame
- Toilet seat opening: 8"w x 9.75"d



Padded Drop-Arm Commode 8901W

- Arms drop for easy patient transfer
- Padded seat and backrest
- Bucket, lid, and splash guard included
- Adjustable height steel frame
- Toilet seat opening: 8.25"w x 11"d

| Item # | Weight Capacity | Overall Weight | Width btw Arms | Seat Height | Seat Dimensions | Overall Dimensions |
|--------|-----------------|----------------|----------------|-----------------|-----------------|-------------------------|
| 8800 | 250 lb | 17 lb | 18.5" | 21.5" | 16"w x 16"d | 22"w x 24.75 |
| 8801 | 250 lb | 22 lb | 18.5" | 19" | 16"w x 16"d | 22"w x 25.25"d |
| 8900W | 300 lb | 20.5 lb | 18" | 18.75" - 22.75" | 13.5"w x 16"d | 23"w x 20.5 - 21.5"d |
| 8901W | 300 lb | 21.5 lb | 18.5" | 20" - 24" | 16.5"w x 16.5"d | 22.5"w x 20.5" - 22.5"d |



5" Raised Toilet Seat 8340-R



- · Adds 5" to the height of the toilet seat to aid in sitting and rising
- Non-locking
- Extra large seating surface
- · Rubber pads help prevent seat from moving
- Available in brown box (8340)



Toilet Seat Riser with Arms 8343-R & 8344-R



- 8343-R (Elongated), 8344-R (Standard)
- · Bolts directly to the toilet for added safety
- Adds 3.5" to the height of the toilet seat to aid in sitting
- · Allows the original seat and lid to be used
- Installs easily (all hardware included)



Toilet Seat Elevators 8341-R & 8342-R (No Hinges) 8345-R & 8346-R (Hinged)

- No hinges: 8341-R (Elongated), 8342-R (Standard)
- Hinged: 8345-R (Standard), 8346-R (Elongated)
- Bolts directly to the toilet for added safety
- Adds 3.5" to the height of the toilet seat to aid in sitting and rising
- · Allows the original seat and lid to be used
- · Installs easily
- Available in brown box (8341, 8342, 8345, 8346)



5" Locking Raised Toilet Seat Packaged 8350-R



- Adds 5" to the height of the toilet seat to aid in sitting
- Front locking mechanism for easy installation
- Available in brown box (8350)
- · Fits most standard and elongated toilets

| Item # | Weight Capacity | Overall Weight | Width btw Arms | Aperture Dimensions | Seat Height | Overall Dimensions |
|--------|-----------------|----------------|----------------|---------------------|-------------|--------------------|
| 8340-R | 300 lb | 3 lb | - | 8.25"w x 10"d | 5.25" | 17.25"w x 17"l |
| 8341-R | 300 lb | 3 lb | - | 10"w x 13.5"d | 3.5" | 13.75"w x 19.25"l |
| 8342-R | 300 lb | 3 lb | - | 10"w x 11.5"d | 3.5" | 13.25"w x 17"l |
| 8345-R | 300 lb | 3 lb | - | 9.5"w x 11.25"d | 3.5" | 13.5"w x 17"l |
| 8346-R | 300 lb | 3 lb | - | 10.5"w x 14d" | 3.5" | 14.25"w x 19.25"l |
| 8343-R | 300 lb | 4 lb | 18" | 10.25"w x 13"d | 3.5" | 20.5"w x 19.25"d |
| 8344-R | 300 lb | 3.5 lb | 18" | 9.5"w x 11"d | | 20.5"w x 17.25"d |
| 8350-R | 300 lb | 4 lb | - | 9.5"w x 9.5"d | 5" | 15.75"w x 16"l |



Raised Toilet Seat with Detachable Arms 8351-R

- Adds 5" to the height of the toilet seat to aid in sitting
- · Padded arms provide support for sitting and rising
- Front locking mechanism for easy installation
- Available in brown box (8351)
- Fits most standard and elongated toilets



5" Raised Toilet Seat 8353-R



- Adds 5" to the height of the toilet seat to aid in sitting
- Padded arms provide support for sitting and rising
- Front locking mechanism for easy installation
- Available in brown box (8353)
- Fits most standard and elongated toilets



5" Locking Raised Toilet Seat Packaged 8352-R



- Adds 5" to the height of the toilet seat to aid in sitting and rising
- Front locking mechanism for easy installation
- Available in brown box (8352)
- Fits most standard and elongated toilets



Padded Toilet Seat Riser



2629-R (2") & 2630-R (4")

- High density foam minimizes pressure on sensitive areas
- Attaches easily to toilet seat with four adjustable Velcro straps to reduce shifting
- · Easy to clean vinyl surface
- · Fits most toilet seats

| Item # | Weight Capacity | Overall Weight | Width btw Arms | Aperture Dimensions | Overall Dimensions |
|--------|-----------------|----------------|----------------|---------------------|---------------------------|
| 8351-R | 300 lb | 5.5 lb | 17.5"-19.5" | 9.5"w x 9.5"d | 21.5"w x 16"l x 12"d |
| 8352-R | 300 lb | 5 lb | - | 8.25"w x 9.5"d | 20.5"w x 17.5"l x 5"d |
| 8353-R | 300 lb | 6 lb | 18" | 8.25"w x 9.5"d" | 20.5"w x 17.5"l x 10.75"d |
| 2629-R | 250 lb | 4.45 lb | - | - | 13.5"w x 2"h x 15.75"d |
| 2630-R | 250 lb | 6.35 lb | _ | _ | 13 5"w x 4"h x 15 75"d |





Toilet Seat Riser Easy Air Padded 2628A-R



- Adds cushion and up to 2" of elevation to your toilet seat, providing comfort, and aids getting on and off the toilet
- Adjustable air foam combination provides variable pressure relief
- Air release valve easily adjusts to your individual comfort
- Automatically re-inflates with no pump required
- Easily attaches to your toilet seat with loop straps



Toilet Support Rails 8201-R



- Provides added stability when sitting and rising
- Frame bolts directly to toilet for easy installation
- Cushioned, easy to clean foam armrests
- · Adjusts to fit standard and elongated toilets



Toilet Safety Rails



8200-R

- One piece mounting flange for easy width adjustment
- · Rails bolt securely to the toilet
- Waterfall armrest
- Available in brown box (8200)







- Freestanding frame features slip-resistant base
- Padded foam handles add stability when sitting and rising
- For use with both standard and elongated toilets
- Includes convenient magazine rack for reading material
- Easy, tool-free assembly

| Item # | Weight Capacity | Overall Weight | Width btw Arms | Arm Height Adjustment | Overall Dimensions |
|---------|--------------------|-------------------|-------------------|-----------------------|---------------------------|
| 2628A-R | 250 lb | - | - | - | 15.75"w x 14"d x 2"h |
| 8200-R | 250 lb | 3 lb | 21" - 24" | 25.75" - 29.75" | - |
| 8201-R | 300 lb | 4 lb | 16.5" - 19" | 11.5" | 23.25"w x 16.5"d x 11.5"h |
| 8205-R | 300 lb | - | 20.25" | 25.5" | 29.75"w x 19"d x 25.5"h |

PREVENT FALLS



DID YOU KNOW?

of falls occur at home, with the majority occurring in the bathroom.

Be proactive & equip your bathroom with ...







Whether you're sitting, lounging or sleeping, cushions are an essential part of everyday life.



CUSHIONS



I'm a quadriplegic and can't afford spending \$300+ on a new cushion.

My old cushion was falling apart ...



... and needed a replacement that wouldn't break the bank. Best~\$39.95

I've ever spent. 99

- Real NOVA Fan



Comfort-Tech Wheelchair Seat Cushion



- Comfortable, contoured surface allows for better weight distribution and reduces peak pressures on the pelvis by 70%
- Helps maintain upright pelvic posture and spinal alignment
- Patented port and pillar design allows airflow to control temperature and moisture to the skin
- Durable, closed-cell EVA foam is completely waterproof and is heat resistant to 158° F for easy cleaning
- Breathable slip-on cover allows for airflow
- Weight Capacity: 300 lb

| Item # | Description |
|----------|-------------|
| BJCTK006 | 16" × 16" |
| BJCTK007 | 18" × 16" |
| BJCTK009 | 20" × 16" |
| BJCTK008 | 18" x 18" |
| BJCTK010 | 20" x 18" |





Comes with breathable cover

Ergo-Tech Wheelchair Seat Cushion



Item #: BJETK001

- Comfortable, contoured surface allows for better weight distribution and reduces peak pressures on the pelvis by 70%
- Helps maintain upright pelvic posture and spinal alignment
- Patented port and pillar design allows airflow to control temperature and moisture to the skin
- Durable, closed-cell EVA is completely waterproof and is heat resistant to 180° F for easy cleaning
- Breathable zippered cover that allows for airflow
- Dimensions: 18"w x 16"d x 3"h
- Weight capacity: 300 lb



Comes with breathable cover



Sitz Right Seat Cushion



Item # BJSTZ001

- · Contoured design encourages proper sitting posture
- Patented port and pillar design allows airflow to control temperature and moisture to the skin
- Multiple pillar heights eliminate peak pressures on your sitz bones
- Durable, closed-cell EVA is completely waterproof and dishwasher safe
- Dimensions: 18"w x 14"d x 4"h
- Weight Capacity: 300 lb



Sit Smart Posture Plus



- Provides lumbar support, lower back pain relief, and corrects spine posture
- Perfect sciatica relief cushion for sciatica pain
- · Waterproof EVA foam covering for indoor or outdoor use
- Easy for travel
- Works as a car seat cushion and office chair cushion
- Dimensions: 11.25"w x 14"d x 4"h
- Weight Capacity: 300 lb



| ltem # | Description |
|----------|-------------|
| BJPPS001 | Black |
| BJPPS002 | Blue |
| BJPPS056 | Red |

Bath Seat Cushion



Item #: BJBTH001

- Contoured design cradles the pelvis so it remains upright in proper alignment, reducing stress on the lower back
- Port and Pillar distributes weight and reduces peak pressures by 61%
- Durable, closed-cell EVA is completely waterproof and is heat resistant to 158° F for easy cleaning
- Dimensions: 18"w x 12"d x 2.5"
- Weight Capacity: 300 lb



Kneeler



Item #: KNLER002

- Delivers superior comfort to your knees on the hardest of surfaces
- Ergonomic design minimizes the pain of kneeling
- · Great for gardening, kneeling by bathtub, DIY projects
- Dimensions: 17"w x 9"d x 2"h



Foam Wheelchair Cushion Recoil



Item # 2664-3

- Helps equalize pressure and reduce soreness
- Great for wheelchairs, transport chairs, or home and office seating comfort
- Made of High-Density Foam
- Black 100% cotton cover is removable, washable and waterproof
- Weight Capacity: 250 lb
- 12 Month Limited Warranty against defects in workmanship
- Dimensions: 18"w x 16"d x 3"h



Gel/Foam Wheelchair Cushion



2601

- Gel/Foam combination provides the user excellent weight distribution and even pressure relief
- Black cover is removable and washable (made of a PU/ polyester blend top and DOP/PVC blend bottom)
- Great for wheelchairs, transport chairs, or home and office seating comfort
- Weight Capacity: 250 lb
- 1 Year Limited Warranty against defects in workmanship
- Dimensions: 16"w x 16"d x 3"h (for 16" wide) 18"w x 16"d x 3"h (for 18" wide)



HCPCS # E2601

| Item # | | Description |
|--------|-------------|--|
| | 2601-2-1616 | 2" Gel foam cushion for 16" x 16" wheelchair |
| | 2601-2-1816 | 2" Gel foam cushion for 18" x 16" wheelchair |
| : | 2601-2-2016 | 2" Gel foam cushion for 20" x 16" wheelchair |
| | 2601-3-1616 | 3" Gel foam cushion for 16" x 16" wheelchair |
| | 2601-3-1816 | 3" Gel foam cushion for 18" x 16" wheelchair |
| | 2601-3-2016 | 3" Gel foam cushion for 20" x 16" wheelchair |

Gel/Foam Wheelchair Cushion Peckaged



2604

- Gel/Foam combination provides the user excellent weight distribution and even pressure relief
- Black cover is removable and washable (made of a PU/ polyester blend top and DOP/PVC blend bottom)
- Great for wheelchairs, transport chairs, or home and office seating comfort
- Weight Capacity: 400 lb
- 1 Year Limited Warranty against defects in workmanship
- Dimensions: 22"w x 18"d x 3"h (for 22" wide) 24"w x 18"d x 3"h (for 24" wide)

| Item # | Description |
|-------------|--|
| 2604-3-2218 | 3" Gel foam cushion for 22" x 18" wheelchair |
| 2604-3-2418 | 3" Gel foam cushion for 24" x 18" wheelchair |



HCPCS # E2604

Gel/Foam Coccyx Wheelchair Cushion



- Gel/Foam combination provides the user excellent weight distribution and even pressure relief
- Great for wheelchairs, transport chairs, or home and office seating comfort
- Black cover is removable and washable (made of a PU/polyester blend top and DOP/PVC blend bottom)
- Weight Capacity: 250 lb
- 1 Year Limited Warranty against defects in workmanship
- Dimensions: 16"d x 16"w x 3"h (for 16" wide) 16"d x 18"w x 3"h (for 18" wide)



reduces pressure on the tailbone and spine

| Item # | Description |
|--------------|--|
| 2603C-3-1616 | 3" Gel foam cushion for 16" x 16" wheelchair |
| 2603C-3-1816 | 3" Gel foam cushion for 18" x 16" wheelchair |
| 2603C-3-2016 | 3" Gel foam cushion for 20" x 16" wheelchair |
| 2603C-3-2018 | 3" Gel foam cushion for 20" x 18" wheelchair |

Foam Coccyx Cushion



Item # 2654C-3

(3" Foam coccyx cushion for 18"w x 16"d wheelchair - with cover)

- Coccyx (tailbone) u-cutout reduces pressure on the tailbone and spine
- Helps equalize pressure and reduce soreness
- Great for wheelchairs, transport chairs, or home and office seating comfort
- Made of High-Density Foam
- Black cover is removable and washable (made of a PU/polyester blend)
- Weight Capacity: 250 lb
- 1 Year Limited Warranty against defects in workmanship





Gel/Foam Seat Cushions





Item # 2601F-R

Item # 2603CF-R (with Coccyx Cutout)

- Plush fleece cover keeps user cool during summer months and warm during winter months
- · Great for home or office
- Gel/Foam combination provides pressure relief, prevents minor skin irritations and improves weight distribution
- Cushion gives maximum comfort and therapeutic relief for long periods of sitting
- Non-skid bottom with velcro straps secure cushion to wheelchairs or chairs
- Black cover is removable and washable (made of a polyester/acrylic blend top, PU/polyester blend middle and DOP/polyester blend bottom)
- Coccyx cutout reduces pressure on the tailbone and spine (2603CF-R only)
- Dimensions: 18"w x 16"d x 3"h
- Weight Capacity: 250 lb





Item # 2603CF-R

Itam # 2601E-P

Convoluted "Egg Crate" Wheelchair Cushions

2650-3/2651-3/2652-3



- Provides support and pressure relief
- Great for wheelchairs, transport chairs, or home and office seating comfort
- Convoluted foam improves weight distribution and air circulation
- Navy blue polyester/cotton blend cover is removable and washable (2651-3 & 2652-3 only)
- · Weight Capacity: 250 lb
- 3" high
- 12 Month Limited Warranty against defects in workmanship

| Item # | Description |
|--------|------------------------|
| 2650-3 | w/out cover, 18" x 16" |
| 2651-3 | 18" x 16" |
| 2652-3 | 16" x 16" |





2651-3 & 2652-3

Convoluted "Egg Crate" Seat/Back Foam Cushion with Cover

2658-3 Retail Packaged



- Provides support and pressure relief
- Convoluted (egg-crate) foam improves weight distribution and air circulation
- 3" seat cushion with connected 2" thick back fits most chairs and wheelchairs
- Cover is removable and washable (made of a polyester/cotton blend with a polyester/acrylic fleece top)
- Weight Capacity: 250 lb
- 1 Year Limited Warranty against defects in workmanship



Back Foam Wheelchair Cushion



with Lumbar Support & Stabilization Board

2611BK/2612BK

- Curved profile fits natural back contours
- Stabilization board prevents wheelchair sling back from "hammocking"
- Great for wheelchairs, transport chairs, or home and office seating comfort
- Nylon straps securely position cushion to seating surface
- Black cover is removable and washable (made of a PU/ polyester blend top and DOP/PVC blend bottom)
- Weight Capacity: 250 lb (2611BK) & 400 lb (2612BK)
- 1 Year Limited Warranty against defects in workmanship



HCPCS # E2611 (for 2611BK) HCPCS # E2612 (for 2612BK)

| Item # | Dimensions |
|-----------|--|
| 2611BK-16 | 16"w x 2.75"d x 16.25"h (for 16" wide chair) |
| 2611BK-18 | 18"w x 2.75"d x 16.25"h (for 18" wide chair) |
| 2612BK-22 | 22"w x 2.75"d x 16.25"h (for 22" wide chair) |
| 2612BK-24 | 24"w x 2.75"d x 16.25"h (for 24" wide chair) |

Wedge Cushion Retail Packaged



Item # 2647C-R (Foam)

- Coccyx (tailbone) u-cutout reduces pressure on the tailbone and spine
- Wedge angle encourages pelvic tilt to reduce pressure on lumbar discs and promote better posture
- Convenient carry strap for easy transport
- Cover is made of 100% polyester and is removable and washable
- Dimensions: 16.5"w x 16.5"d x 4"h



Car Cush Packaged



Item # 2647CG-R (Gel/Foam)

- Coccyx (tailbone) u-cutout reduces pressure on the tailbone and spine
- Wedge angle encourages pelvic tilt to reduce pressure on lumbar discs and promote better posture
- Convenient carry strap for easy transport
- Cover is made of 100% polyester and is removable and washable
- Dimensions: 15.5"w x 13"d x 3"h





Easy Air Wedge



Car Cush

Item # 2648A-R

- Adjustable air wedge with coccyx cutout reduces pressure on lumbar discs, tail bone and spine
- Automatically re-inflates with no pump required
- Air release valve allows the cushion to be custom fit
- Great for car, home, office and sporting events
- Washable, zippered, breathable navy blue mesh cover
- Dimensions: 16.5"w x 13"d
- Weight Capacity: 250 lb



Easy Air Seat Cushion



Item # 2618A-R

- Lightweight adjustable air foam combination provides variable pressure relief
- Air release valve allows the cushion to be custom fit
- Automatically re-inflates with no pump required
- Breathable mesh cover is removable and washable
- Great for home, office and sporting events
- Dimensions: 18"w x 16"d x 3"h
- Weight capacity: 250 lb



Memory Foam Coccyx Cushion Recall Deckaged



Item # 2655C

- Coccyx (tailbone) u-cutout reduces pressure on the tailbone & spine
- Memory foam conforms to the body contours
- Anatomic design helps maintain correct posture and stability while seated
- Soft and luxurious charcoal blue Velour™-like fabric cover is removable and washable
- Weight Capacity: 250 lb
- Dimensions: 16.75"w x 14.75"d x 2.5"h



Waffle Air Seat Cushion



Item # 2619A-R

- Great for travel or everyday use at home, office or sporting events
- Easy to quickly inflate and deflate (pump included)
- Adjustable density allows the cushion to be custom fit
- Helps in the comfort and prevention of pressure ulcers
- Reduces pressure to the back, hips and buttocks when
- Grey nylon material is easy to clean with a damp cloth
- Dimensions: 17"w x 17"d
- Weight capacity: 225 lb



Seat Foam Comfort Rings



Item # 2670-R (Convoluted Foam)

Item # 2671-R (Regular Foam, Fleece Cover)

- Convoluted foam provides improved air circulation (2670-R only)
- Conforms to the body contours to provide comfort and support when sitting for long periods of time
- Aids in the prevention of pressure sores
- Black and fleece polyester/cotton blend covers are removable and washable
- Fleece cover for additional comfort (2671-R only)
- Dimensions: 16"w x 12.57"d x 2.75"h
- Weight capacity: 250 lb



Item # 2670-R



Seat Molded Foam Comfort Rings Packaged 2672/2673/2674



- Molded, high compression polyurethane foam
- Conforms to the body contours to provide comfort and support when sitting for long periods of time
- Aids in the prevention of pressure sores
- Blue and plaid polyester/cotton blend covers are removable and washable
- Weight capacity: 250 lb

| Item # | Description | Dimensions |
|---------|-------------|----------------------------|
| 2672-R | Blue | 15"w x 12.5"d x 2.25"h |
| 2672P-R | Plaid | 15"w x 12.5"d x 2.25"h |
| 2673-R | Blue | 16"w x 12.5"d x 2.75"h |
| 2673P-R | Plaid | 16"w x 12.5"d x 2.75"h |
| 2674-R | Blue | 18.25"w x 14.75"d x 2.75"h |
| 2674P-R | Plaid | 18.25"w x 14.75"d x 2.75"h |





Swivel Seat Cushion Retail Packaged



Item # 2640-R

- 360-degree, rotating base aids in transitioning in and out of the car
- Foam core provides extra padding while seated in car
- Designed to fit any car seat
- Blue-grey soft quilted top can be wiped down to clean
- Dimensions: 17.5"w x 1.5"h
- Weight capacity: 250 lb



Padded Swivel Seat Cushion



Item # 2641-R

- Provides pressure relief for back and hips while seated
- 360-degree, rotating, non-skid base turns any chair into a swivel chair
- Great for transitioning on and off chairs
- 2" thick cushion provides support and comfort
- Dimensions: 15.5"w x 2"h
- Weight capacity: 225 lb



Inflatable Rubber Cushion Rectall



Item # 2701-R

Item # 2702-R



18"w x 3.5"h



- Helps to relieve lower back and tailbone discomfort
- Helps to prevent ulcers and the discomfort from hemorrhoids or episiotomies
- Conforms to the body contours to provide comfort and support when sitting for long periods of time
- Easily inflates with a bicycle style pump and deflates to desired firmness with metal twist valve
- Cleans easily with a damp cloth
- Made of durable heavy-gauge natural rubber
- Weight capacity: 250 lb



Back Cushion



With Hot/Cold Pack

Item # 2665-R

- Innovative back cushion comes with reusable Hot/Cold Pack insert for the ultimate support as well as soothing, healing comfort
- Contoured back cushion is made of foam, great for everyday use and can be used without the Hot/Cold Pack
- Hot/Cold Pack can be used in microwave to heat and freezer to cool
- Comes with adjustable strap to secure the cushion to a chair or car seat
- Black polyester cover is zipper removable and washable
- Dimensions: 14"w x 13"h









Use with padded insert, Hot/Cold Pack, both or neither!

Back Lumbar Cushion Retail Packaged



Item # 2679BL-R

- Standard foam provides customized comfort for your lower back
- Improves spine alignment and alleviates back
- Polyester/cotton blend covers are removable and washable
- Comes with adjustable strap for secure hold
- Dimensions: 14"w x 4.5"d x 13"h



Foam Lumbar Cushion Retail Packaged



Extra Wide

Item # 2668BL-R



- Additional 3.5" width for a broader fit
- Includes adjustable strap for secure hold to chair
- Removable washable cover
- Eases lower back pain and fatigue while sitting by allowing the spine to follow its natural curve
- Dimensions: 17.5"w x 13"h



Foam Lumbar Back Cushions Retailed

2667

- Provides comfort and support for lower back
- Comes with adjustable strap for secure hold to chairs
- Polyester/cotton blend cover is removable and washable
- Dimensions: 14"w x 4.5"d x 13"h

| Item # | Description |
|----------|-------------|
| 2667BK-R | Black |
| 2667BL-R | Royal Blue |
| 2667RD-R | Maroon |



Back Memory Foam Lumbar Cushion



Item # 2675BL-R

- Temperature-sensitive memory foam molds to your body shape and provides customized comfort for your lower back
- Comes with adjustable strap for secure hold
- Blue polyester/cotton blend cover is removable and washable
- Dimensions: 14"w x 4.5"d x 13"h



Back Memory Foam Lumbar Cushion with Stabilization Board Insert



Item # 2676BK-R

- Stabilization board insert provides back support
- Improves spine alignment and back tension
- Temperature-sensitive memory foam molds to your body shape and provides customized comfort for your lower back
- Comes with adjustable strap for secure hold
- Black polyester/cotton blend cover is removable and washable
- Dimensions: 14"w x 4.5"d x 13"h



Fleece Arm Cushion Covers



Item # 2624-R

- Thick fleece material provides premium user comfort
- Protects against soreness and nerve pressure
- Ideal for wheelchairs, transport chairs, and scooters
- Easy to put on and take off
- Washable
- Dimensions: 10"w x 11"d x 1"h



Travel Neck Pillow



Memory Foam

Item # 2643BK-R Black

Item # 2643BL-R Blue

- Ideal for travel, watching TV, reading, relaxing and sleeping
- Helps to reduce tension in the neck, head and shoulders to ease arthritic pain
- Soft velour cover removes for easy cleaning
- Dimensions: 13.25"w x 11"d x 4"h



2643BK-R

Contoured Cervical Collar



- Provides comfortable neck support, prevents additional injury, and promotes proper healing
- Reduces head and cervical vertebrae movement
- Made of soft, polyurethane foam
- One size fits most
- Velcro tabs for easy and secure closure
- Ribbed stockinet cover promotes air circulation and reduces perspiration and heat build up
- Extra stockinet cover is removable for easy cleaning
- Washable

| Item # | Dimensions |
|--------|--------------------|
| 2693-R | 21"l x 1"d x 2.5"h |
| 2694-R | 21"l x 1"d x 3.5"h |
| 2695-R | 21"l x 1"d x 4"h |



Height: 2.5" - 4"

Fleece Elbow Protectors



Item # 2626-R

- Plush fleece provides comfortable padding and added protection
- Helps prevent skin irritation, bed sores and decubitus ulcers
- Adjustable velcro straps allow for one size to fit most
- Breathable fleece material is hand washable
- Dimensions: 7.75"w x 10.25"l



Foot Elevator



Item # 2683-R

- Comfortable, thick foam provides firm support while relieving pressure on foot and ankle
- Great for elevating foot and leg injuries, post surgeries or sensitive feet
- Adjustable velcro strap allows one size to fit most; removable, washable cotton cover
- Helps prevent pressure sores and ulcers
- Promotes circulation to foot and leg
- Dimensions: 10"w x 10"d x 4"h



Heel Protectors



Item # 2627-R Padded Velour Item # 2625-R Fleece

• 9.5"w x 11.75"h x 5"d

• 5.5"h x 4.75"d x 2.75"w

- Helps to prevent bed sores
- Great for use in bed or wheelchair
- Hand washable
- Adjustable strap with velcro closure allows for one size to fit most





A good night's sleep is so important ... **sleep easy** with NOVA's pillows and wedges.



PILLOWS & WEDGES

So wonderful! My knees and ankles feel

instantly better ...



... Highly recommend!!!

- Real NOVA Fan

Full Roll Pillows



Item # 2696F-R (Fleece)

Item # 2696S-R (Blue Satin)

Item # 2696W-R (White)

 Designed to provide head and neck support to relieve muscle tension in the back and shoulders

- Helps align the spine while promoting proper sleeping posture
- Alternative uses include sacral (pelvic) or knee support
- 100% hypoallergenic polyester fiberfill
- Durable fleece, light blue satin, and white polyester fabric covers are removable and washable
- Perfect companion for travel
- Dimensions: 18"w x 7"d

Comfort Curve Neck Pillow



Item # 2646-R

- Curved ergonomic shape designed to relieve neck and shoulder pain and muscle tension, for a better night's sleep
- Provides ideal support and comfort while reclining, watching TV, reading or sleeping
- Also great for pelvic, knee or ankle support
- Satin-like material is smooth and cooling, cover is removable and washable
- Filled with 100% polyester fiber
- Dimensions: 22.5"w x 6"d x 13.5"d



Knee Spacer





Item # 2622-R Small

• 6.75"w x 4.5"d x 4.5"h



Item # 2623-R Standard

• 9.75"w x 5.5"d x 8"h

- Ideal for those who have difficulty sitting or sleeping due to hip, leg, back, or joint pain
- Hourglass design promotes proper parallel alignment of the legs, hips, and spine during sleep
- Helps to reduce discomfort in the lower back, legs, hips, ankles, and joints
- Improves circulation and decreases pressure and strain on the affected areas
- Includes adjustable strap to keep pillow securely positioned between legs during sleep
- Light blue fabric covers are removable and washable

PILLOWS & WEDGES

Memory Foam Knee Pillow Packaged



Item # 2677-R

- Ideal for those who have difficult sitting or sleeping due to hip, leg, back, or joint pain
- Hourglass design promotes proper parallel alignment of the legs, hips, and spine during sleep
- Helps to reduce discomfort in the lower back, legs, hips, angles, and joints
- Improves circulation and decreases pressure and strain on the affected areas





- Includes adjustable strap to keep pillow securely positioned between legs during sleep
- Soft and luxurious charcoal blue Velour™ like fabric cover is removable and washable
- Dimensions: 8"w x 7.75"d x 10.5"h

Half Roll Pillow Memory Foam Peckello



Item # 2645-R

- Memory Foam Half Roll Pillow helps to reduce discomfort in head, neck, shoulder and back areas
- Ergonomic design promotes ideal spinal alignment and sleep posture
- Can be used under the head, neck, shoulders, legs, ankles and back
- Use for home, work or travel
- Soft and luxurious navy blue Velour™-like fabric cover is removable and washable
- Dimensions: 19.75"w x 8"d x 4"h



Half Roll Mini Pillow Memory Foam Packaged



Item # 2678-R

- Can be used under the head, neck, shoulders, legs, ankles, and back
- Ergonomic design promotes ideal spinal alignment and sleep posture
- Helps to reduce discomfort in head, neck, shoulder, and back areas
- Use for home, work, or travel
- Soft and luxurious charcoal blue Velour™-like fabric cover is removable and washable
- Dimensions: 13.5"w x 5.25"d x 3"h



Folding Bed Wedges/Pillow Table

2680/2681/2682 Retail



- Gradual slope helps ease respiratory problems while reducing neck, back, and shoulder tension
- Folds compactly for easy storage, transport and other uses
- Improves upper or lower body circulation
- Used to treat the symptoms of hiatus hernia, reflux disorders, and
- Ideal for reading or watching TV
- White and blue polyester/cotton blend covers are removable and washable







Use as a Pillow Table!

| Item # | Description | Dimensions |
|----------|-------------|-------------------------|
| 2680-R | White | 7.5"h x 23.5"w x 23.5"d |
| 2680BL-R | Blue | 7.5"h x 23.5"w x 23.5"d |
| 2681-R | White | 10"h x 23.5"w x 23.5"d |
| 2681BL-R | Blue | 10"h x 23.5"w x 23.5"d |
| 2682-R | White | 12"h x 23.5"w x 23.5"d |
| 2682BL-R | Blue | 12"h x 23.5"w, x 23.5"d |

Bed Wedges 2690/2691/2692 Retail Packaged

- Gradual slope helps ease respiratory problems while reducing neck, back, and shoulder tension
- Improves upper or lower body circulation
- Used to treat the symptoms of hiatus hernia, reflux disorders, and snoring
- Ideal for reading or watching TV
- White and blue polyester/cotton blend covers are removable and washable

| Item # | Description | Dimensions |
|----------|-------------|-------------------------|
| 2690-R | White | 7.5"h x 23.5"w x 23.5"d |
| 2690BL-R | Blue | 7.5"h x 23.5"w x 23.5"d |
| 2691-R | White | 10"h x 23.5"w x 23.5"d |
| 2691BL-R | Blue | 10"h x 23.5"w x 23.5"d |
| 2692-R | White | 12"h x 23.5"w x 23.5"d |
| 2692BL-R | Blue | 12"h x 23.5"w x 23.5"d |



PILLOWS & WEDGES

Bed Wedge



With Half Roll Pillow

Item # 2699-R

- Arm cutout makes this ideal for side and back sleepers, and dual purpose half roll cutout pillow provides neck and back support
- 17 degree gradual slope helps ease respiratory problems while reducing neck, back and shoulder tension, and makes this cushion ideal for reading or watching TV
- Used to treat the symptoms of hiatus hernia, reflux disorders and snoring
- · Removable, zippered washable polyester cover
- Dimensions: 19.25"w x 23.5"d x 7.5"h







Elevating Leg Wedge



In 6" and 8" Height

Item # 2685-R 8" Height

19.25"w x 23"d x 8"h

Item # 2686-R 6" Height

• 19.25"w x 23"d x 6"h



- Helps to treat tired legs, phlebitis, varicose veins, lower back pain, swollen knees, and pelvic traction
- Reduces stress on the spine and improves circulation
- · Contoured to fit under the back of the knees
- Ideal for those sleeping or resting with leg casts, boots and braces
- White polyester/cotton blend cover is removable and washable
- 6" height option is great for petite users versus the 8" height option



Knee Elevator Wedge



Item # 2687-R

Item # 2688-R

22.5"w x 8.75"d x 7"h

• 17"w x 10"d x 7"h

- Improves circulation and helps to maintain back and pelvic position
- Fits comfortably under the back of the knees
- Designed to create a 30 degree bend in the knees
- High density foam maintains shape
- Navy Blue polyester/cotton washable cover



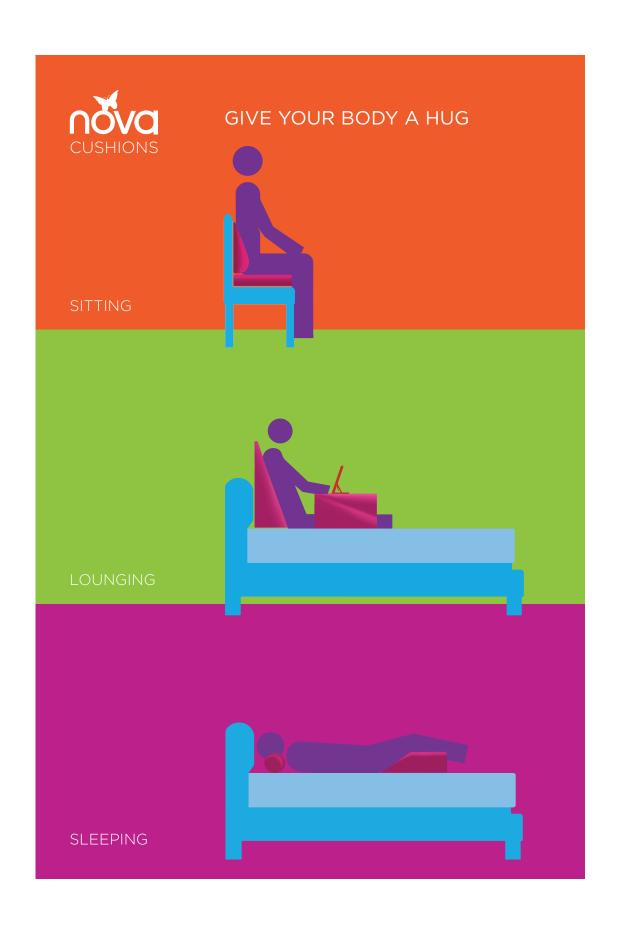


CUSHION & WEDGE COVERS

Replacement Covers

| Item # | Description | |
|----------|--|--|
| CE-2601 | Cover For 2" Gel Foam Cushion | |
| CE-2602 | Cover For 2" Gel Foam Cushion | |
| CE-2603 | Cover For 3" Gel Foam Cushion | |
| CE-2604 | Cover For 3" Gel Foam Cushion | |
| CE-2605 | Cover For 3" Gel Foam Cushion | |
| CE-2606 | Cover For 3" Coccyx Gel Foam Cushion | |
| CE-2607 | Cover For 3" Coccyx Gel Foam Cushion | |
| CE-2608 | Cover For 3" Coccyx Gel Foam Cushion | |
| CE-2609 | Cover For 3" Coccyx Gel Foam Cushion | |
| CE-2610 | Cover For 16" Back Foam Cushion | |
| CE-2611 | Cover For 18" Back Foam Cushion | |
| CE-2612 | Cover For 20" Back Foam Cushion | |
| CE-2613 | Cover For 3" Convoluted Foam Cushion | |
| CE-2614 | Cover For 3" Coccyx Foam Cushion | |
| CE-2615 | Cover For 3" Convoluted Seat/Back Foam Cushion for 18" x 16" (w/ Fleece Cover) | |
| CE-2616 | Cover For 3" Foam Cushion For 18" x 16" | |
| CE-2617 | Cover For 3" Convoluted Foam Cushion for 16" x 16" | |
| CE-2622 | Cover For Knee Spacer - Small | |
| CE-2623 | Cover For Knee Spacer - Large | |
| CE-2672 | Cover For 2672 Comfort Ring | |
| CE-2672P | Cover For 2672P Comfort Ring | |
| CE-2673 | Cover For 2673 Comfort Ring | |
| CE-2673P | Cover For 2673P Comfort Ring | |
| CE-2674 | Cover For 2674 Comfort Ring | |
| CE-2674P | CE-2674P Cover For 2674P Comfort Ring | |

| Item # | Description | |
|-----------|------------------------------------|--|
| CE-2680 | Cover For 2680 Bed Wedge | |
| CE-2680BL | Cover For 2680BL Bed Wedge | |
| CE-2680V | Cover For 2680 Bed Wedge - 7.5 | |
| CE-2681 | Cover For 2681 Bed Wedge | |
| CE-2681BL | Cover For 2681BL Bed Wedge | |
| CE-2681V | Cover For 2681 Bed Wedge - 10" | |
| CE-2682 | Cover For 2682 Bed Wedge | |
| CE-2682BL | Cover For 2682BL Bed Wedge | |
| CE-2682V | Cover For 2682 Bed Wedge - 12" | |
| CE-2690 | Cover For 2690 Bed Wedge | |
| CE-2690BL | Cover For 2690BL Bed Wedge | |
| CE-2691 | Cover For 2691 Bed Wedge | |
| CE-2691BL | BL Cover For 2691BL Bed Wedge | |
| CE-2692 | Cover For 2692 Bed Wedge | |
| CE-2692BL | Cover For 2692BL Bed Wedge | |
| CE-2693 | Cover for 2693 Cervical Collar | |
| CE-2694 | Cover for 2694 Cervical Collar | |
| CE-2696F | Cover For Cervical Pillow - Fleece | |
| CE-2696S | Cover For Cervical Pillow- Satin | |
| CE-2696W | Cover For Cervical Pillow- White | |



CHOOSE Well-being

Life Aids make our everyday lives a just littler easier.



LIFE AIDS



I am a below the knee amputee and **I use the TKW to get**

 ${\it around}$ when I am not wearing my leg. I have tried other brands and this is by far the **best knee scooter** I have used.



I would recommend this to anyone who uses a knee

scooter on a regular basis.



- Real NOVA Fan

The Knee Walker

What is the Knee Walker?

The NOVA Knee Walker is an excellent mobility device for foot or ankle injuries when the affected area cannot bear weight or has limited weight bearing precautions. It can be a great long or short term alternative to crutches or folding walkers that can have adverse effects, such as back or under arm pain from extended use. The Knee Walker allows the user to maintain an active and more independent lifestyle which will help him/her progress to a quicker recovery.

Features:

- Oversized, contoured padded platform pad (comfortable and long-lasting)
- Durable, anatomical synthetic rubber handles
- Steering assembly allows the user to easily maneuver and helps maintain better stability
- Large 8" wheels provide a smooth ride over uneven surfaces
- Locking hand brakes provide speed control and allows user to stay in a single position without rolling during everyday tasks
- Quickly adjusts for right or left leg injuries
- Easy-to-fold down steering column is convenient for transport and compact storage





A great alternative to crutches!

Accessories:



TKW Cup Holder Item # CH-3500





TKW Fleece Cover Item # TKW-FC





TKW BasketItem # TKW-BASKET







Knee Walker TKW-12

• The standard Knee Walker is a great fit for most users

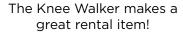
Heavy Duty Knee Walker TKW-13

 Sturdy, reinforced frame and components for a higher weight capacity

Heavy Duty Knee Walker - Tall TKW-14

- Sturdy, reinforced frame and components for a higher weight capacity
- For taller users

| Item # | Approx. User Height | Knee Pad Height Adjustment | Handle Height Adjustment | Overall Dimensions | Overall Dim. Folded | Weight | Weight Cap. | Color |
|--------|------------------------|-------------------------------|-----------------------------|-----------------------|---------------------------|--------|----------------|--------|
| TKW-12 | 4'11" - 6'2" | 16" - 20.5" | 31.25" - 37.25" | 17.5"w x 32.25"l | 20.5"h x 17.5"w x 32"l | 26 lb | 300 lb | Silver |
| TKW-13 | 4'11" - 6'2" | 17" - 21.5" | 30.25" - 37.25" | 18"w x 32.25"l | 21.25"h x 18"w x 32.25"l | 29 lb | 400 lb | Red |
| TKW-14 | 6'2" - 6'8" | 21" - 25.5" | 35.25" - 41.25" | 19.5"w x 36.25"l | 23.5"h x 19.5"w x 36.25"l | 32 lb | 400 lb | Blue |





Deluxe Hip Kits



The Deluxe Hip Kit aids in recovering from hip, back, or knee surgery. Each kit contains a combination of 7 Life Aids.

*All of the items in the Deluxe Hip Kits can be ordered together using the Deluxe Hip Kit item numbers or individually.



1 Deluxe Hip Kit (PA-1000)

Includes:

D-32 - Dragon Reacher PA-1001 - Dressing Stick

PA-1002 - Plastic Shoe Horn

PA-1003 - Terry Cloth Sock Aid

PA-1004 - Bath Sponge

PA-1005 - Elastic Shoe Laces (Black)

PA-1006 - Elastic Shoe Laces (White)

4 Deluxe Hip Kit (PA-1300)

3 Deluxe Hip Kit (PA-1200) Includes PA-1000 items, with:

(substitute for PA-1002 - Plastic Shoe Horn)

PA-1011 - Metal Shoe Horn

Includes PA-1000 items, with: FR-32 - Folding Reacher

(substitute for D-32 - Dragon Reacher)

2 Deluxe Hip Kit (PA-1100)

Includes PA-1000 items, with:

PA-1007 - Plastic Sock Aid

(substitute for PA-1003 - Terry Cloth Sock Aid)

The Deluxe Hip Kits contain a combination of the following Life Aids:

PA-1001, PA-1002, PA-1003, PA-1004, PA-1005, PA-1006, PA-1011, D-32 & FR-32

Dressing Stick

Item # PA-1001

- Assists with dressing and undressing
- 27" long







 Photo Credit: NOVA VP, Ron Gaudiano

Deluxe Hip Kit continued...



Sock Aids

Item # PA-1003 (Terry Cloth) Item # PA-1007 (Plastic)

- Allows for less bending when putting on socks
- Has long straps for easy assistance



Shoe Horn

Item # PA-1011 (Metal) Item # PA-1002 (Plastic)

- Helps with bending over and guiding feet into footwear
- 24" long



Elastic Shoelaces (Pair)

Item # PA-1005 (Black)

Item # PA-1006 (White)



Bath Sponge with Deluxe Long Handle

Item # PA-1004

- Assists with washing hard-toreach areas and flexes to the contours of the body
- 23" long



Dragon Reachers

Item # D-24 (23.25")

Item # D-32 (32")

- 3" wide jaw opening
- Durable rubber gripping surface
- Jaw rotates 360 degrees



Item # FR-32



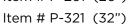
- Folds and unfolds for convenient storage
- Length Extended: 32'Length Folded: 16"
- Width Between
 Suction Cups:

Folding Reacher

Suction Cups: 4"



Item # P-261 (26")











LIFE AIDS

Underpads



Reusable

- Perfect for beds, chairs and cars
- 100% cotton top sheet is soft and comfortable
- Polyester/rayon soaker absorbs and traps wetness
- Machine wash and dry up to 250 times





UP-1818

UP-3236P

| Item # | Dimensions | Description |
|----------|------------|---------------------------------|
| UP-1724 | 17" x 24" | White |
| UP-1818 | 18" x 18" | White |
| UP-2436 | 24" x 36" | White |
| UP-3236 | 32" x 36" | White |
| UP-3236P | 32" x 36" | Plaid |
| UP-3236T | 32" x 36" | White, with tuck-in flaps |
| UP-3236H | 32" x 36" | White, with positioning handles |
| UP-3654 | 36" x 54" | White |
| UP-3654T | 36" x 54" | White, with tuck-in flaps |
| UP-3672 | 36" x 72" | White |
| UP-3672T | 36" x 72" | White, with tuck-in flaps |

Ultra Underpads



Reusable

- Perfect for beds, chairs and cars
- Velour top sheet is soft and comfortable
- Polyester/rayon soaker absorbs and traps wetness
- Machine wash and dry up to 250 times



UP-2122BL



UP-2122BR



| Item # | Dimensions | Description |
|-----------|------------|-------------|
| UP-2122BL | 22" X 21" | Blue |
| UP-2122BR | 22" X 21" | Brown |

Male Urinal



Female Urinal



Item # 8105M-R

Item # 8106F-R

- Spill resistant design with cover to prevent odor (8105M-R only)
- Contoured design ensures a complete and secure seal during use
- Perfect for bedside or use in vehicle
- Grip handle allows for use in multiple positions for bedridden users
- Durable shatter resistant plastic design is easy to empty and clean



8105M-R



Sitz Bath



Item # 8101-R

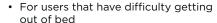
- Convenient On/Off control clip
- Fits most standard toilets
- Aids in relieving the discomfort of perineal conditions such as hemorrhoids, menstrual cramps, bladder or prostate infections
- Includes 2000 ml solution bag



Bedpan



Item # 8107-R



- Durable molded plastic construction and conventional style
- · Odor resistant and easy to clean



Fracture Bedpan



Item # 8108-R

- Tapered lower front for easier user positioning
- Durable molded plastic construction and conventional style
- Odor resistant and easy to clean

Adjustable Oxygen Tank Cart with Wheels

Item # 6001

- Hammertone steel frame
- Height Adjustment: 38 ³/₄" 43 ¹/₄"
- Casters: 6" solid tire
- Overall Width: 12"



I-V Stand (2-hook)

Item # 6081

- Removable top allows for easy transport
- Converts from 2-hook to 4-hook with push button release
- Swivel castors for easy maneuverability
- · Locking collar allows for easy height adjustment
- Weighted base provides stability



Exercise Peddler



Item # 6002-R



- Helps to increase strength, improve coordination and circulation in users arms and legs
- Foldable design is great for travel and compact storage
- Large digital display records exercise time, revolution count, revolutions per minute (rpm's) and calories burned
- Scan feature alternately display measurements automatically
- Anti-slip rubber pads prevent sliding and help to protect surfaces
- Button cell battery included
- Includes adjustable resistance knob for variable resistance training







Overbed Table







Overbed Table (Tilt-Top)

Overbed Table (Standard)

Item # 6070

- · Non-tilt silver vein base
- Can be raised or lowered to infinite positions from 28.25 44.75 inches
- Walnut wood grained laminate top locks in place when adjustment handle is released
- 2 inch locking swivel casters for easy maneuverability

Overbed Table (Tilt-Top)

Item # 6071

- Separate tilt and raise/lower handles for safe and independent operation of table function
- Three-position tilt with squeeze of handle
- Wheels can be locked into place
- Laminated walnut wood grain

| Item # | Description | Table Dimensions | Base Dimensions | Height Adjustment | Weight Capacity | Weight |
|--------|------------------------|---------------------|--------------------|----------------------|--------------------|----------|
| 6070 | Overbed Table | 30"l x 15"w | 26.25"l x 15.38"w | 28.25" - 44.75" | 40 lb | 24.25 lb |
| 6071 | Tilt-Top Overbed Table | 30"l x 15"w | 26.25"l x 15.5"w | 30" - 43" | 50 lb | 27.6 lb |

Cast Protectors





- · Reusable long plastic cast and bandage protector
- Plastic ring and diaphragm create a tight seal that prevents water from entering inside
- · Keeps water from casts or bandages when showering or bathing
- · Latex Free



| ltem # | Description |
|--------|---|
| 8113-R | Arm cast protector, Youth/Medium - 18" x 5" |
| 8116-R | Arm cast protector, Adult/Short - 22" x 5" |
| 8115-R | Arm cast protector, Adult/Long - 39" x 5" |
| 8114-R | Leg cast protector, Youth/Medium - 18" x 7" |
| 8118-R | Leg cast protector, Adult/Short - 23" x 7" |
| 8117-R | Leg cast protector, Adult/Long - 42" x 9" |
| 8119-R | Leg cast protector, Youth/Long - 31" x 7" |

Exercise Squeeze Aids





Item #

PA-S01

PA-S02

PA-S03



Hand Flex Star Squeeze & Extend!

Description

Hand Flex Star - pink, soft

Hand Flex Star - blue, medium

Hand Flex Star - orange, firm

- Helps strengthen grip and reduce stress
- Variable resistance training for hands, fingers and forearms
- Relieves carpal tunnel syndrome (PA-B01 & PA-B02)
- Attractive design made of durable latex free rubber is easy to clean





Exercise Squeeze Ball

Exercise Squeeze Egg

| PA-B01 | Exercise Squeeze Ball - orange, soft |
|--------|--------------------------------------|
| PA-B02 | Exercise Squeeze Ball - blue, firm |
| PA-E01 | Exercise Squeeze Egg - pink, soft |
| PA-E02 | Exercise Squeeze Egg - blue, medium |
| PA-E03 | Exercise Squeeze Egg - orange, firm |
| PA-H01 | Exercise Squeeze Star - pink, soft |
| PA-H02 | Exercise Squeeze Star - blue, medium |
| PA-H03 | Exercise Squeeze Star - orange, firm |

| B | | - | - | 94 | ŧ. |
|----|----|------|-------|-----|----|
| 6 | 30 | med. | E Cal | 50 | 1 |
| 10 | Œ. | | | 190 | н |
| | 50 | VIII | 900 | 90 | н |
| r | ы | | ٠. | 2 | ı |
| ш | 63 | | | pr. | ı |
| и | • | | | | н |
| М | | | | | ı |
| ш | 90 | | -3 | | a |
| | - | | • | _ | а |





Exercise Squeeze Star

Finger Pulse Oximeter



Item # PO-301

- Display shows Blood-Oxygen Saturation (SpO2), pulse rate and pulse bar
- 3-way screen display
- 2-color OLED screen with adjustable brightness
- Pulse rate accuracy of +/- 2 bpm
- Large easy-to-read LED display with low-power indicator
- Includes 2 AAA batteries, strap, and protective cover
- Automatic power off when finger is removed
- 3 Year Warranty

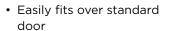


Overdoor Traction Set Retail Packaged









- Helps relieve joint-related back and neck pain by stretching and separating joints
- Easy assembly, no tool required

Overdoor Exercise Set





Item # 6061-R

- · Easily fits over standard
- Helps increase range of arm mobility while stimulating muscles
- Easy assembly, no tool required

Leg Lifter



Item # PA-1009

- Great for getting in and out of chairs, cars and beds
- Rigid foot loop can be shaped to your foot or shoe size
- Easy to grasp flexible hand hold
- Length 40"



Gait Belts



Metal Buckle/Plastic Buckle/Heavy Duty

- Safe and easy way to transfer and prevent falls
- Helps to reduce caregiver back injuries
- Metal buckle with safety locking teeth (Metal Buckle)
- Quick-release hard plastic buckle allows easy handling (Plastic Buckle)
- Easy to grip hand holds provide superior comfort and leverage (Heavy Duty)

| ltem # | Dimensions | Description |
|---------|------------|-------------------------------|
| PA-1031 | 36" x 4" | Heavy Duty, fits 27-33" waist |
| PA-1032 | 48" x 4" | Heavy Duty, fits 33-38" waist |
| PA-1033 | 42" x 4" | Heavy Duty, fits 38-43" waist |
| PA-1034 | 52" x 2" | Metal Buckle, Blue |
| PA-1035 | 72" x 2" | Metal Buckle, Blue |
| PA-1036 | 52" x 2" | Metal Buckle, Stripes |
| PA-1037 | 72" x 2" | Metal Buckle, Stripes |
| PA-1038 | 52" x 2" | Plastic Buckle, Blue |
| PA-1039 | 72" x 2" | Plastic Buckle, Blue |
| PA-1040 | 52" x 2" | Plastic Buckle, Stripes |
| PA-1041 | 72" x 2" | Plastic Buckle, Stripes |



Metal Buckle, Blue



Plastic Buckle, Stripes



Heavy Duty

Step Stools

Step Stool

Item # 6065

- Lightweight 5 lb
- Skid resistant rubber tips and step base
- Weight capacity: 300 lb



Step Stool with Hand Rail Item # 6066

- Lightweight 7.5 lb
- Skid resistant rubber tips and step base
- Hand rail for extra support and safety
- Weight capacity: 300 lb



6066

Backloy Life Aids

Adjustable Massage Balls



Item # ACMBLO01

- Self massaging tool relieves back pain and stiffness, eases tense and knotted muscles and helps accelerate recovery
- Unique, textured spiral surface gently massages deep into your muscles, enhancing blood flow
- End knob easily targets specific areas of tension
- Anatomical design targets both sides of spine
- Perfect for neck, body and back relief with its adjustable design (adjusts to 3 different widths)
- Dimensions: 6"w x 3"d x 3"h









End knob targets specific areas



Trigger Point Massager



Item # ACTPM001 One-Piece Massager

• 17"w x 27"l x 2"h

Item # ACTPR001 Two-Piece Massager

- 11"w x 14.25"l x 1.5"h
- Trigger Point Massager relieves pain through direct pressure
- Trigger point knobs around the massager are specially designed to simulate the action of a massage therapist's thumb
- Triggers points in your shoulders, neck, back, feet and legs to release tension and relieve muscle soreness
- Perfect for muscle massages, self massaging, neck relief and shoulder pain relief
- Easy-to-hold ergonomic design
- Detachable design makes it easy to break massager down into two small parts, perfect for travel (ACTPR001 only)













Two-Piece Massager

T.E.N.S. Units

Transcutaneous Electronic Nerve Stimulators



Electronic Nerve Stimulator

Item # TENS-1000

- Dual isolated channels, two leads per channel
- Pulse Amplitude (constant current): Adjustable 0 80 mA, 500 Ohm load
- Pulse Frequency: Adjustable 2 150Hz
- Pulse Width (micro seconds): Adjustable 60 250
- Wave Form: Asymmetrical, Bi-Phase, square pulse
- Mode Selector: N (Normal)
- Includes carrying case, 2 dual channel 360-degree swivel lead wires, 9V batteries, 4 reusable electrodes, and manual.



Deluxe Electronic Nerve Stimulator

Item # TENS-2000

- Mode Selector: B (Burst), N (Normal), & M (Modulation)
- Dual isolated channels, two leads per channel
- Pulse Amplitude (constant current): Adjustable 0 80 mA, 500 Ohm load
- Pulse Frequency: Adjustable 2 150Hz
- Pulse Width (micro seconds): Adjustable 60 250
- Wave Form: Asymmetrical, Bi-Phase, square pulse
- Mode Selector: N (Normal)
- Includes carrying case, 2 dual channel 360-degree swivel lead wires, 9V batteries, 4 reusable electrodes, and manual.



Electronic Muscle Stimulator

Item # EMS-3000

- Neuromuscular Stimulator
- Pulse Frequency: Selectable 5, 30, & 100 Hz
- Pulse Width (micro seconds): Fixed 250
- Mode Selector: M (Modulation)

Electrodes for TENS Units

Item # A600

Warranty

TENS and EMS units: 5 Year Warranty Lead Wires: 90 Day Warranty Electrode Pads: No Warranty

2018 ACTION PLAN



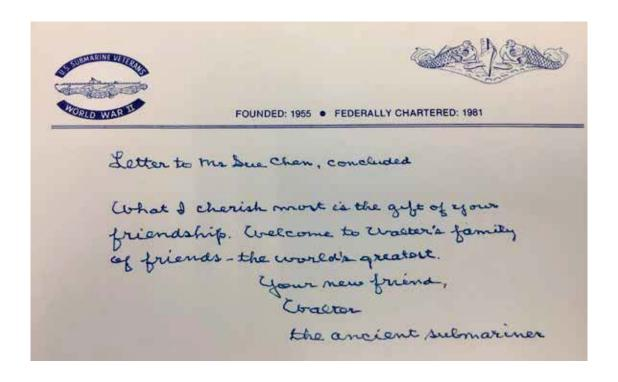




| 1 | Make it a great shopping experience by making sure your front end looks great every day. |
|---|---|
| | Make sure all products have re-order tags Re-order products before the last one is sold Replace faded or torn boxes (just call us!) Replace products that are not selling (just call us!) Keep your marketing materials looking fresh and new |
| 2 | Make your staff HME Educators, Advocates and Advisors! |
| | Sign up for NOVAlive! - Our Education Platform Watch the NOVA One Hour Product Education Session and take the quiz (on NOVAlive!) |
| 3 | Market your HME Retail this is where you can crush your competition. |
| | Make sure your website communicates your HME offering, education and expertise Let your neighbors, community and referral sources know who you are and what you do especially HME Retail |

| JANUARY | FEBRUARY | MARCH |
|---------|----------|-----------|
| APRIL | MAY | JUNE |
| JULY | AUGUST | SEPTEMBER |
| OCTOBER | NOVEMBER | DECEMBER |
| OCTOBER | NOVEMBER | DECEMBER |

CHOOSE MOOSE MOOSE



This beautiful walker which my

daughter calls Dad's Hot Rod, even with the advanced hype, far exceeded my fondest expectations. The Zoom is a remarkably well engineered product, offering

a new mode of locomotion and bringing a new dimension of the life

of a not too young man - one sometimes referred to as the "Ancient Submariner."

"

Walter Beyer, WWII Veteran, Quartermaster QM1/c
 U.S. Navy, USS Bowfin



CHOOSE

A joyfulheart IS GOOD MEDICINE - PROVERBS

BRAVE ONE, ABOUT HOW YOU ARE GOING
TO RESPOND TO LIFE - WESS STAFFORD

• SINCE YOU GET MORE JOY OUT OF giving
joy to others, You should put a good deal
OF THOUGHT INTO THE HAPPINESS THAT YOU
ARE ABLE TO GIVE - ELEANOR ROOSEVELT • Joy
is a net of love by WHICH YOU CAN CATCH SOULS -

MOTHER THERESA • THE HEALTHIEST RESPONSE TO life is joy - DEEPAK CHOPRA • KNOW THAT JUST ONE moment of joy is a sign of better THINGS TO COME - ABRAHAM HICKS . FIND ECSTASY IN LIFE; THE MERE SENSE OF LIVING IS joy enough - EMILY DICKINSON . JOY DOES NOT SIMPLY HAPPEN TO US. WE HAVE TO choose joy and keep choosing IT EVERY DAY - HENRI NOUWEN . TO GET THE FULL value of joy You MUST HAVE SOMEONE TO DIVIDE IT WITH - MARK TWAIN ● REMEMBER THAT your natural state is joy - WAYNE DYER • Joy is what happens TO US WHEN WE ALLOW OURSELVES TO RECOGNIZE HOW GOOD THINGS REALLY ARE - MARIANNE WILLIAMSON • Count it all joy, MY BROTHERS, WHEN YOU MEET TRIALS OF VARIOUS KINDS, FOR YOU KNOW THAT THE TESTING OF YOUR FAITH PRODUCES STEADFASTNESS - JAMES 1: 2-3 ● COMPARISON IS THE THIEF OF joy - THEODORE ROOSEVELT • The joy we feel has little to do with the circumstances of our lives AND EVERYTHING TO DO WITH THE FOCUS OF OUR LIVES - RUSSEL M. NELSON • YOU ARE FREE TO think thoughts of joy, AND WHATEVER YOU CHOOSE WILL ATTRACT THE SAME KIND BACK TO YOU. WORRY ATTRACTS WORRY. Joy attracts joy - RHONDA BYRNE • Find joy WHERE JOY RESIDES - ROBERT LOUIS STEVENSON . Joy is the best makeup -

ANNE LAMOTT . Joy is not in things, IT IS IN US - BENJAMIN FRANKLIN